MEMORANDUM: 08-035

DATE: May 27, 2008

TO: James McCord,

Chairman, Single Cylinder Diesel Surveillance Panel

FROM: Scott Parke

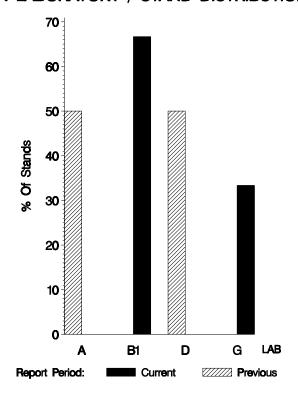
SUBJECT: 1N Testing from October 1, 2007 through March 31, 2008

Four calibration tests were reported to the Test Monitoring Center during the period from October 1, 2007 through March 31, 2008. The data from operationally valid tests is shown on page 7. Following is a summary of testing activity this period.

	Reporting Data	Calibrated on 3-31-08
Number of Labs	2	4
Number of Stands	3	4

Stands reporting data this period were distributed as shown below:

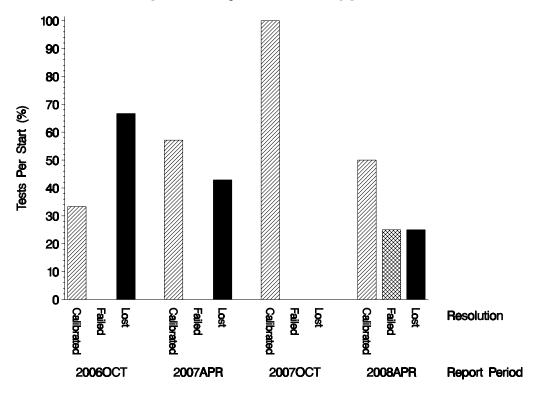
1N LABORATORY / STAND DISTRIBUTION



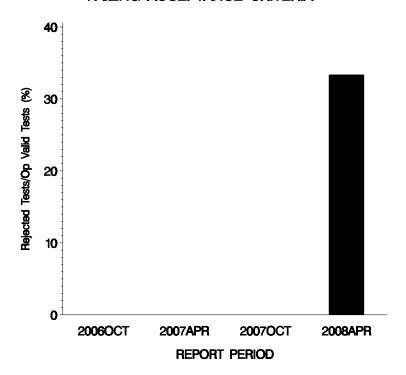
Test Distribution by Oil and Validity

							Tot	tals
		1004-3	809-1	810-2	811-1	811-2	Last Period	This Period
Accepted for Calibration	AC	0	2	0	0	0	2	2
Rejected Mild	OC	0	0	0	0	0	0	0
Rejected Severe	OC	0	0	0	0	1	0	1
Operationally Invalid (lab)	LC	0	0	0	0	1	0	1
Operationally Invalid (lab/TMC)	RC	0	0	0	0	0	0	0
Aborted Calibration	XC	0	0	0	0	0	0	0
Total		0	2	0	0	2	2	4

1N CALIBRATION ATTEMPT SUMMARY



OPERATIONALLY VALID 1N TESTS FAILING ACCEPTANCE CRITERIA

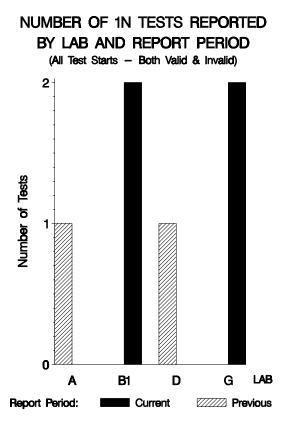


One test failed this period for severe WDN. Another test failed in the April 2006 report period (also severe WDN). Those two tests are the only 1N tests to fail since August of 2001.

No LTMS deviations were written this period.

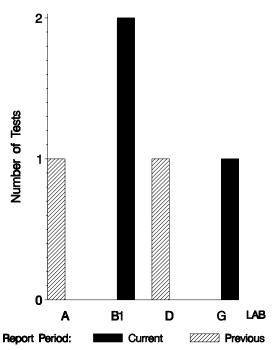
Reduced-K criteria was used in the calibration of one stand this period.

By lab, the tests run this report period were distributed as shown below:



With all operationally invalid tests removed, the distribution looks like this:





Lost Tests per Start by Oil and Lab

	-	1004-3			809-1			810-2			811-1			811-2			Total	
Lab	Lost	Starts	%	Lost	Starts	%												
B1				0	1	0							0	1	0	0	2	0
G				0	1	0							1	1	100	1	2	50
Total				0	2	0							1	2	50	1	4	25

Lost tests are those that were either aborted, rejected by lab, or operationally invalid.

Causes for Lost Tests

					Oil			7	Validity	,		Loss Rate	
Lab	Cause			809-1	810-2	811-1	811-2	LC	RC	XC	Lost	Starts	%
G	Post-test inspection of se revealed high copper lev						•	•			1	2	50%
		Lost	0	0	0	0	1	1	0	0			
		Starts	0	2	0	0	2	4	4	4			
		%	0%	0%	0%	0%	50%	25%	0%	0%			

Average Δ/s by Lab										
Lab	n	TGF	WDN	TTLHC*	BSOC					
B1	2	-1.173	0.797	-0.205	0.385					
G	1	-1.137	-1.107	-1.359	-0.903					
Industry	3	-1.161	0.163	-0.590	-0.044					

^{*} Transformed TLHC

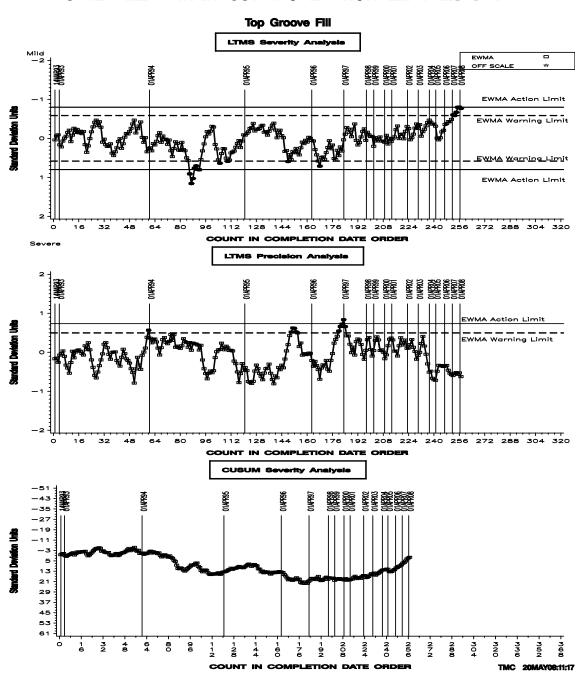
DATA FROM ALL OPERATIONALLY VALID TESTS REPORTED THIS PERIOD:

LTMS DATE	LAB	STAND	OIL	TG	WD	TL	ос	TGYI	WDYI	TLYI	OCYI
20071207	G	19	809-1	12	166.7	0.000	0.15	-1.137	-1.107	-1.359	-0.903
20071216	B1	1A	809-1	4	180.9	0.000	0.15	-1.527	-0.697	-1.359	-0.903
20080316	B1	ЗА	811-2	7	367.2	3.000	0.31	-0.819	2.291	0.948	1.673

DISCUSSION OF INDUSTRY PERFORMANCE OVER THIS PERIOD

TGF:

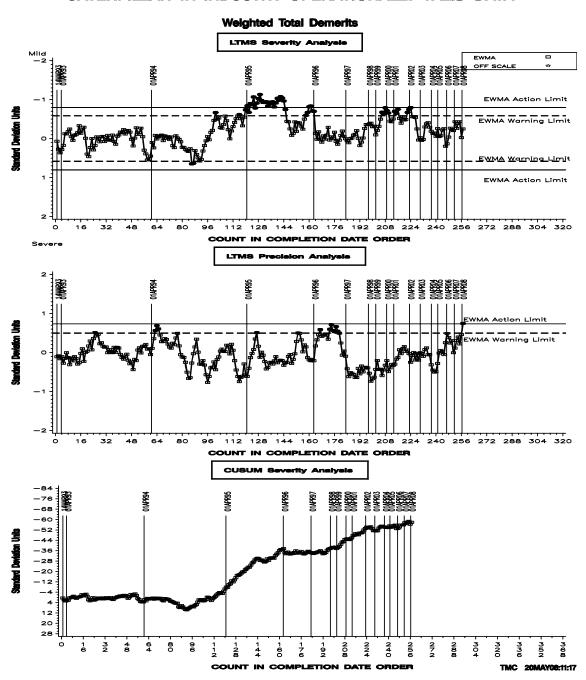
The average TGF Yi this period (shown in the table on the previous page) was -1.161 mild. Using 1004-1's test target standard deviation of 14.6 to compute a Δ yields 17% TGF.



WDN:

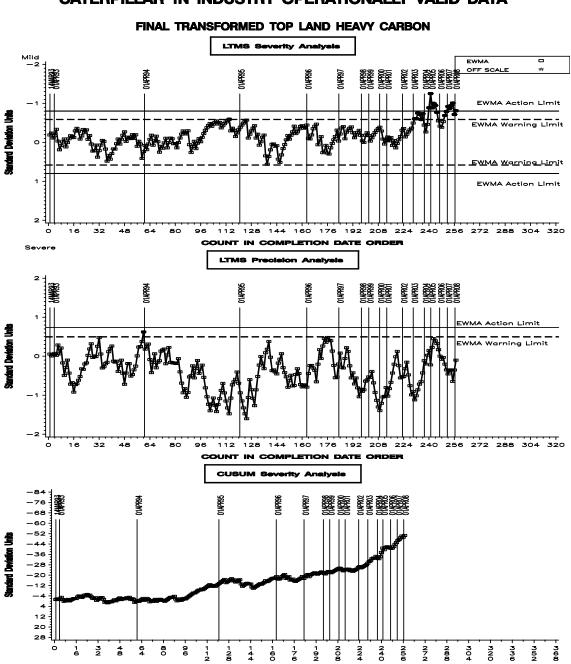
The average WDN Yi reported this period was a just-slightly-severe 0.163 (see table on page 7). This translates to 4.4 demerits when multiplied by the target standard deviation for 1004-1 (27.1).

The LTMS/Cusum plot is shown below. This parameter is currently exceeding the EWMA precision action limit.



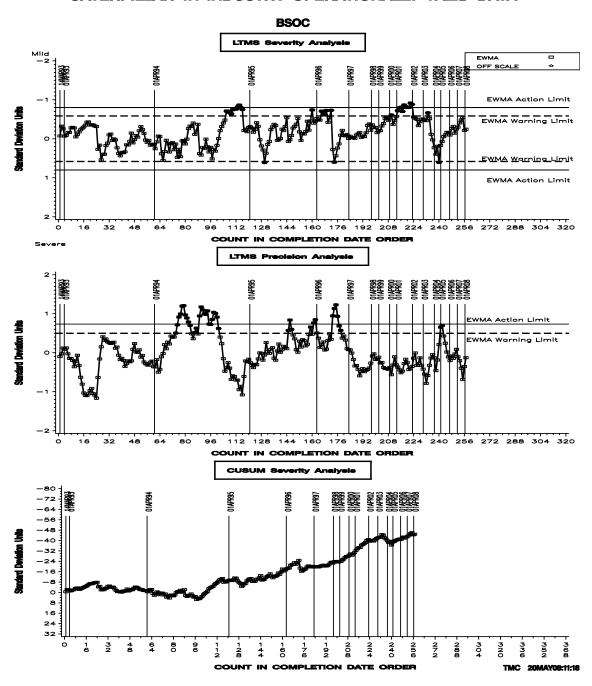
TLHC:

The average TLHC Yi reported this period was -0.590 mild (see table on page 7). All 1N tests now use the 1Y3998 liner and so have had the industry correction factor of -0.451 applied. Using the test target standard deviation of 0.9 from oil 1004-1 to compute a transformed delta yields -0.531. Back-transforming this value gives <1% TLHC.



BSOC:

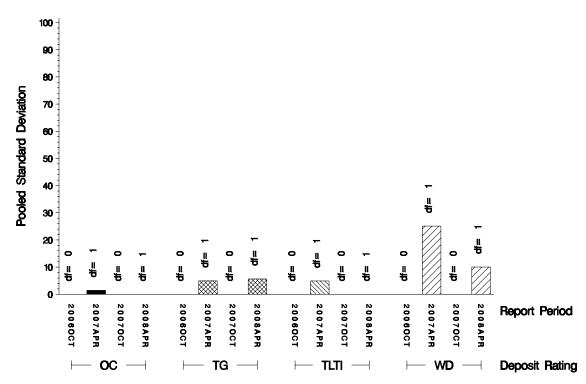
The average BSOC Yi reported this period was -0.044 or, computing a delta using the test target standard deviation of 0.045 for oil 1004-1 gives <0.01g/kW mild. The LTMS/Cusum plot for BSOC is shown below.



POOLED S:

Shown below is a bar chart comparing the pooled s values for the 1N test parameters over the last four report periods. Please note that the values for TLHC have been multiplied by 10 and the values for BSOC have been multiplied by 100 to allow these parameters to be shown on the same plot as the other parameters. Where degrees of freedom equal zero, no bars are shown. This will occur where only one test was reported or where multiple tests are reported but all are on different oils. Periods showing no information had no tests reported.

1N REFERENCE TEST PRECISION POOLED STANDARD DEVIATION BY SIX-MONTH ASTM REPORT PERIOD



Transformed TLHC (TLTI) is scaled by 10 for display on the common y-axis BSOC (OC) is scaled by 100 for display on the common y-axis

STATUS OF REFERENCE OIL SUPPLY:

	-	@ TN	MC
Oil	Cans @ Labs	Cans	Gallons
809-1	7	271	2718
810-2	2	360	3605
811-1	4	0	9
811-2	2	151	1515
1004-1	3	0	0
1004-2	0	3	38
*1004-3	3	2	29
Total	21	787	7914

^{*} Future reblends of oils marked with an asterisk are *not* obtainable by TMC.

Be aware that the above table presumes that *all* of each of these oils is dedicated to the 1N test area. 809-1 is used in several other test areas; 810-2 and 811-x are used in the 1K test area; and 1004-x is used in several of

the other diesel test areas. A reblend of oil 1004 will not be possible. The base oil and additive package are no longer available.

TIMELINE OF SIGNIFICANT EVENTS IN THE LIFE OF THE 1N TEST:

Effective Date	Info Letter	
10010710	2	TAIDUGEDY CORRECTION EACHORG FOR CAMPIDATE THOUTHG
19910710 19910927	2 1	INDUSTRY CORRECTION FACTORS FOR CANDIDATE TESTING INFORMATION LETTER 1 - REWRITTEN PROCEDURE
19911015	3	COOLING SYSTEM MODIFICATION
19911015	3	COOLANT BYPASS VALVE
19911015	3	CYLINDER LINER WEAR MEASUREMENT DEVICE
19911015	3	TEST FUEL NAME CHANGE
19911015	3	REPORT FORMS
19920601	4	CLOSED COOLING SYSTEM
19920601	4	PISTON PACKAGING FOR REFEREE RATING
19920601 19920601	4 5	MINERAL FREE WATER - DEFINITION FLUSHING CART FLOW DIAGRAM
19920731	6	TEMPERATURE PRESSURE AND SPEED STANDARD CALIBRATION TRACEABILITY
19920731	6	HUMIDITY MONITORING SYSTEM
19921015	7	FUEL INJECTION PUMP TIMING USING THE BUBBLE METHOD
19921015	7	PISTON RATER CALIBRATION
19921015	7	OIL SAMPLING FREQUENCY FOR USED OIL ANALYSIS
19930324	8	INTERNAL ENGINE PAINT AND SUPPLIER
19930629 19930702	9	FIRST USE OF 1004 CATERPILLAR BRAND COOLANT
19930702	10	PROCEDURE DISCLAIMER
19930708	10	CYLINDER HEAD COOLANT PASSAGE CLEANING
19930708	10	CRANKCASE PRESSURE INCREASE DURING BLOWBY MEASUREMENT
19930708	10	ACCEPTABLE CYLINDER HEAD/JUG ASSEMBLIES
19930708	10	RING GAP MEASUREMENT - FEELER GAUGES/TAPER GAUGE
19930708	10	PISTON POSITION DURING DOWNTIME
19930708 19930708	10 10	OIL CONSUMPTION CALCULATIONS OIL CONSUMPTION CALCULATION AFTER SHUTDOWN
19930708	10	MISSING OR BAD TEST DATA
19930708	10	TYPOGRAPHICAL ERROR IN TABLE A12
19940101		1Y3555 DEADLINE
19940101	11	TEST RUN NUMBERING
19940101	11	PISTON PHOTOGRAPHS
19940101	11	USE OF AN ALIGNMENT FIXTURE IN P-TUBE AIMING
19940101 19940101	11 11	LOCATION OF LINER SURFACE FINISH MEASUREMENTS LOCATION OF LINER BORE DIAMETER MEASUREMENTS
19940101	11	ENGINE ROTATION SPEED DURING FLUSHING
19940101	11	ACCEPTABLE CYLINDER LINER PART NUMBERS
19940101	11	CALIBRATION FREQUENCY
19940102		CATERPILLAR COOLANT DEADLINE
19940129		START OF EXCLUSIVE USE OF 1004-X OILS
19940205		FIRST USE OF 1004-1
19940226 19940301	12	LAST USE OF 1004 OUTLIERS AS A TEST VALIDITY CRITERIA
19940301	12	INSTRUMENTATION CALIBRATION TOLERANCES AND TIME CONSTANTS
19940316	13	FUEL DILUTION AS AN OPERATIONAL VALIDITY CRITERION
19950401		FIRST LTMS TEST
19950605		811-1 RETURN TO SYSTEM
19950811		FIRST USE OF 1004-2
19950918 19960510	96-1	809-1 RETURN TO SYSTEM 1K/1N DATA DICTIONARY AND REPORT FORMS (VERSION=19960304)
19960913	96-2	BETA TESTED 1K/1N DATA DICTIONARY AND REPORT FORMS (VERSION=19960913)
19961025	, o 2	FIRST 810-X DISCRIMINATION RUN
19970320	97-1	USE OF LOW SULFUR FUEL FOR THE 1N TEST
19970320	97-1	ADDITION OF END OF TEST OIL CONSUMPTION (EOTOC) AS A REPORTED PARAMETER
19970320	97-1	ENGINE PARTS WARRANTY CLAIM PROCEDURE CHANGE
19970320	97-1 97-1	LTMS REQUIREMENTS FOR CALIBRATION CLARIFICATION OF SPECIFICATION FOR HUMIDITY CALIBRATION
19970320 19970320	97-1 97-1	CLARIFICATION OF SPECIFICATION FOR HUMIDITY CALIBRATION CLARIFICATION OF WHEN REFEREE RATINGS ARE REQUIRED
19970320	97-1	ADDITION OF DATA DICTIONARY AND REPORT FORMS TO THE PROCEDURE
19970320	97-1	TEST REPORTING DEADLINES
19970320	97-1	EXAMPLES FOR SEVERAL OF THE REPORT FORMS
19980101	98-1	FUEL SUPPLIER NAME CHANGE
19980101	98-1	FUEL SAMPLING REQUIREMENTS
19980101 19980101	98-1 98-1	REVISED ENGINE PARTS WARRANTY PROCEDURE & FORM 810-2 DISCRIMINATION RUNS RETURNED TO LTMS/CAL RUNS, CAL PD = 1YR
1000101) U	old I blockfilmillon rond relocated to birm/one rond, one to - lik

TIMELINE (continued):

Effective Date	Info Letter	
19980828 19981111 19990419 19990419 19990419 19990419 19990419 19990419 19990419 20000101	98-2 98-3 99-1 99-1 99-1 99-1 99-1 99-1 99-1	RATING WORKSHEET ADDED TO TEST REPORT AS FORM 4A ADDED AREAS FOR CLEAN TO RATING SHEETS 5 & 5A TEST STAND INSTRUMENTATION CALIBRATION REQUIREMENTS COOLANT SYSTEM FLUSHING REQUIREMENTS UPDATED INTAKE AIR FILTER REQUIREMENTS VISUAL INSPECTION OF INTAKE AIR BARRELS RE-CALIBRATION REQUIREMENTS WHEN CRANK IS REMOVED USE OF MOBIL EF-411 AS BUILD-UP/FLUSHING OIL TIME ZONE FOR USE IN EOT REPORTING EDITORIAL 810-X RUNS WILL OCCUR VOLUNTARILY ONCE PER YEAR
20020321	02-1	1K/1N DATA DICTIONARY AND REPORT FORMS (VERSION=20020107)
20040223 20040314 20040314	04-1	1K/1N DATA DICTIONARY AND REPORT FORMS (VERSION=20040205) DD AND FORMS SEPARATED FROM THE STANDARD FIRST 1Y3998 LINER RUN INTRODUCTION OF TLHC CORRECTION FACTOR FOR 1Y3998 LINER RUNS
20041117 20041117 20050928	05-1 05-2	FIRST PC-9 FUEL RUN INTRODUCTION OF TGF AND BSOC CORRECTION FACTOR FOR 1Y3998 LINER RUNS UPDATE TO TLHC CORRECTION FACTOR FOR 1Y3998 LINER RUNS AND REMOVAL OF TGF AND BSOC CF

RATING:

No re-rates were requested during this report period. The table below summarizes the re-rates for this report period:

Rating Re-rate Summary

Number of tests where lab rating was changed	0
Number of tests where referee rating was changed	0
Number of tests where no changes were made	0
Total number of re-rates requested	0

LAB VISITS:

No $1\overline{N}$ lab visits were completed during this period.

INFORMATION LETTERS:

No information letters were issued this report period.

1Y3998 LINERS AND CORRECTION FACTORS:

1Y3998 liners are now the only liners used for testing. The original data analysis indicated that this hardware will shift TLHC severe. To compensate, the surveillance panel implemented a correction factor on this parameter for tests using 1Y3998 liners. The initial 1Y3998 tests were all run on oil 1004-3. To investigate whether or not the severity shift holds for all oils, the surveillance panel requested that reference oil tests be run, first, on oil 809-1 and then, most recently, on oil 811-x. At this point, 11 operationally valid tests have been run on oil 1004-3, 8 have been run on oil 809-1, and 6 have been run on 811-x.

SUMMARY

- TGF and TLHC are currently exceeding the mild severity action limit (TGF just barely); WDN and BSOC are within severity limits.
- WDN is currently exceeding the EWMA precision action limit; the other parameters remained within limits throughout this report period.

SDP/sdp/astm0408.doc/mem08-035.sdp.doc

c: J. L. Zalar

F. M. Farber

Hind Abi-Akar, Caterpillar

Jade Katinas, Caterpillar

Single Cylinder Diesel Surveillance Panel

ftp://ftp.astmtmc.cmu.edu/docs/diesel/scote/semiannualreports/1n-04-2008.pdf

Distribution: email