EOEC/LDEOC Reference Oil SL107 Targets

D. Boese

December 16, 2019



Summary



- For most parameters, the difference between the Round Robin mean for 1006 and SL107 is less than 2 standard deviations.
- The magnitude of the offsets, or industry biases, of the 1006 Round Robin means relative to its targets in several instances is greater than one standard deviation.
- Recommend against changing the standard deviations based on the Round Robin.
- Two options for calculating the SL107 targets are presented:
 - Option 1: Simple means of independent samples from Round Robin
 - Option 2: Means of independent samples from Round Robin taking into account realized industry bias based on 1006 Round Robin means.
 - Target values for each Option are on the following slide

Summary (Continued)



Option 1 SL107 Targets

Option 1 32107 Targets									
Parameter	EOECF	EOECN	EOECP	EOECS	EOECV				
VOLC	0.48	1.74	1.76	33.54	18.83				
HARD	8.76	3.11	0.80	-22.19	-9.01				
TENS	-71.56	-5.80	2.89	-31.46	-16.57				
ELON	-65.71	-35.07	-13.37	-22.00	-34.43				
Parameter	LDEOCA	LDEOCF	LDEOCN	LDEOCP	LDEOCS				
VOLC	23.72	0.66	1.36	1.80	33.46				
HARD	-13.18	4.55	-1.37	-1.49	-22.59				
TENS	-20.52	-56.66	3.27	0.15	-32.26				

Option 2 SL107 Targets

Parameter	EOECF	EOECN	EOECP	EOECS	EOECV
VOLC	0.44	-0.08	0.20	32.17	18.54
HARD	8.04	1.83	-0.01	-21.68	-7.48
TENS	-71.32	2.80	0.36	-33.75	-15.33
ELON	-58.48	-33.69	-22.58	-24.81	-34.96
Parameter	LDEOCA	LDEOCF	LDEOCN	LDEOCP	LDEOCS
VOLC	24.20	0.68	0.32	2.05	33.88
HARD	-12.73	4.10	-1.18	-0.21	-21.90
TENS	-16.84	-57.40	5.97	2.58	-37.73

Source Data



- Samples tested within the same bath at the same time are not considered repeats.
- If a 1006 result for a given parameter is outside the 3 s limits, all
 parameters for that sample as well as the associated SL107 sample are
 omitted from the analysis.
- Because targets for 1006-1 and 1006-2 are equivalent, they are not differentiated (modeled as 1006 without regard to batch).
- Any differences due to elastomer batches are disregarded as the targets are the same.

Analysis



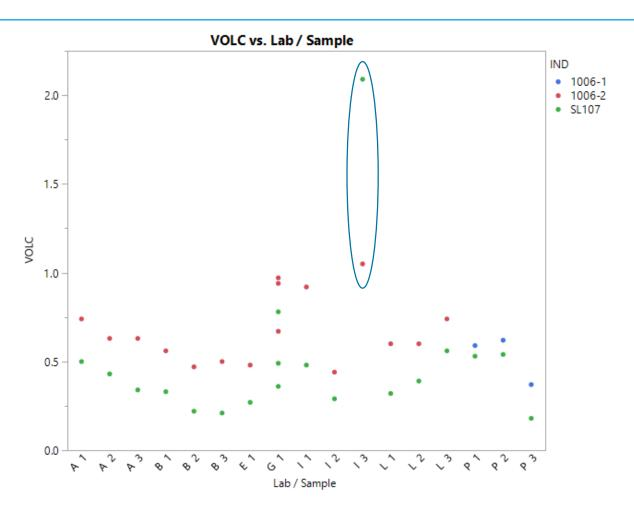
- Each parameter was regressed on Lab Sample and Oil.
 - This causes each "sample" to be counted equally.
 - Tests of the same oil performed in the same bath batch are not statistically independent and averaged into a "sample."
 - "Samples" are statistically independent.
- Statistical outliers are not omitted from the data set as no indication was provided that they were invalid.
- There are 2 options to calculate SL107 targets:
 - Simple means of SL107 from Round Robin testing.
 - Means of SL107 round robin adjusted for current industry bias.
 - Offset = RO 1006 Target Mean RO 1006 Round Robin Mean
 - Offset is applied to SL107 Target to account for severity difference from Target for industry.
 - This method is used in Engine Testing and is recommended for EOEC and LDEOC.
- Recommend against adopting standard deviation of SL107 obtained from Round Robin as it does not include batch variation.



EOECF

EOEC Flouroelastomer - VOLC

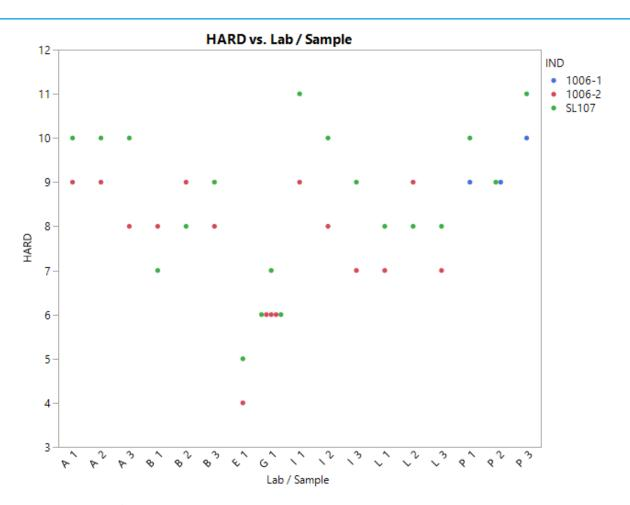




- One pair of results appears to be outliers relative to the rest.
- Other than the apparent outlier pair, VOLC is higher for 1006 than SL107.

EOEC Flouroelastomer - HARD

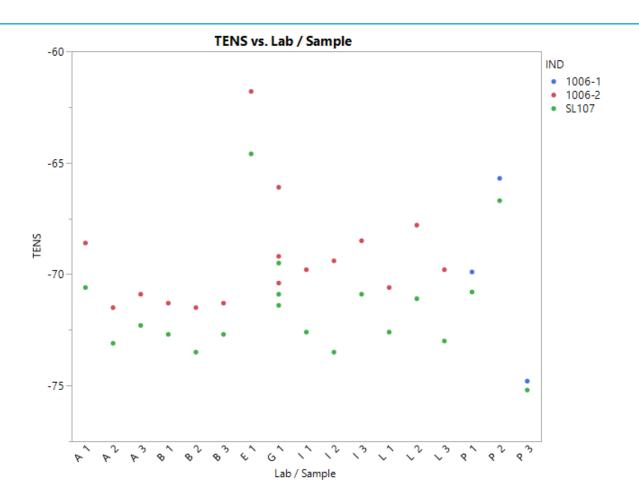




For most pairs, SL107 is a unit higher in HARD relative to 1006.

EOEC Flouroelastomer - TENS

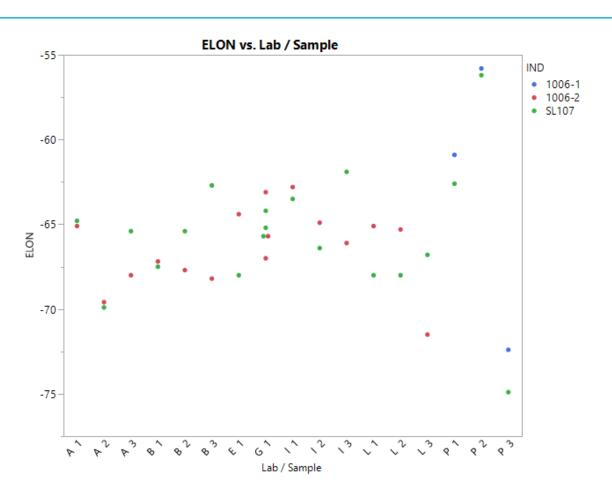




For each pair, 1006 is higher (less negative) than SL107.

EOEC Flouroelastomer - ELON





 The Reference Oil correlating to the higher (less negative) ELON is mixed amongst the pairs.

EOEC Fluoroelastomer (EOECF) RO SL107 Target Mean



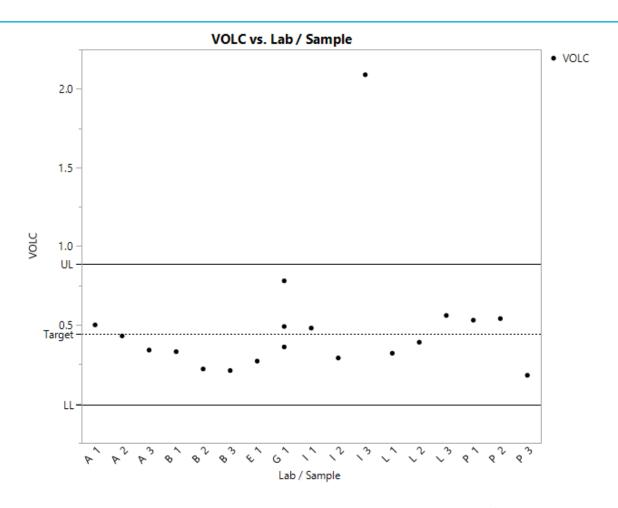
- Round Robin means for 1006 and SL107 are very similar.
- The magnitude of the Offset for each parameter is less than a standard deviation.
- SL107 standard deviations are less than corresponding 1006 standard deviations except for VOLC.

EOEC Fluoroelastomer (EOECF)

Parameter	1006 Targets		Sample Size	Round Robin Means		1006 Offset	SL107	
	Mean	Std Dev		1006	SL107		Target (Mean)	Std Dev
VOLC	0.61	0.15	17	0.64	0.48	-0.03	0.44	0.44
HARD	7.30	2.20	17	8.02	8.76	-0.72	8.04	1.68
TENS	-69.28	5.35	17	-69.52	-71.56	0.24	-71.32	2.61
ELON	-58.69	8.99	17	-65.91	-65.71	7.22	-58.48	3.99

SL107 EOECF VOLC

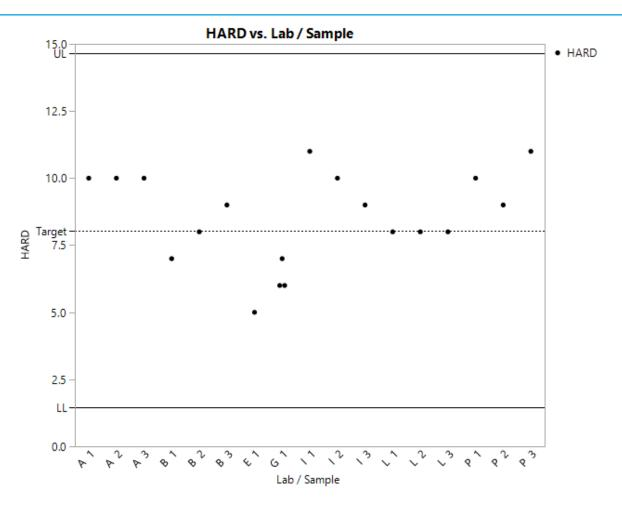




• All VOLC are within the 3 s limits except for Lab I, Sample3.

SL107 EOECF HARD

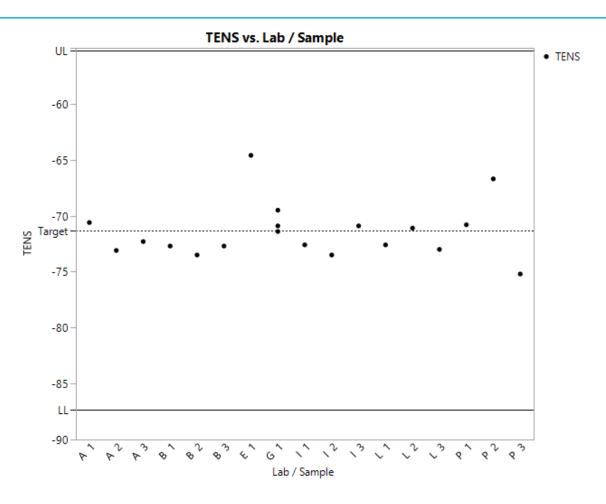




All SL107 HARD are well within the 3 s limits.

SL107 EOECF TENS

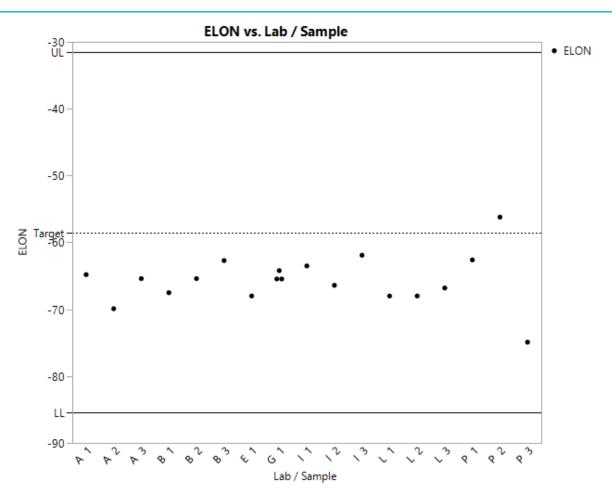




• All SL107 TENS are well within the 3 s limits.

SL107 EOECF ELON





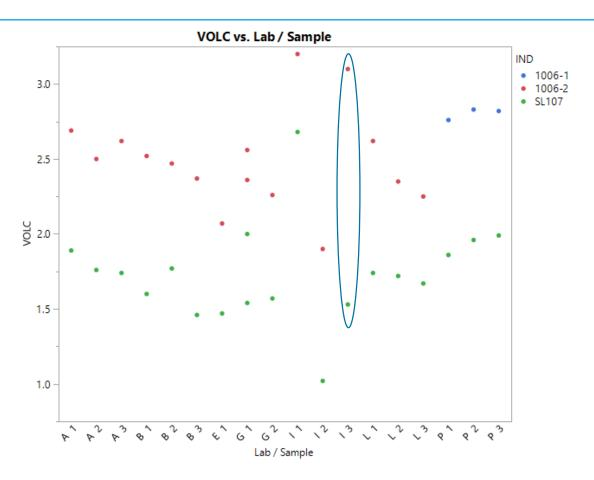
• All SL107 ELON are well within the 3 s limits.



EOECN

EOEC Nitrile - VOLC

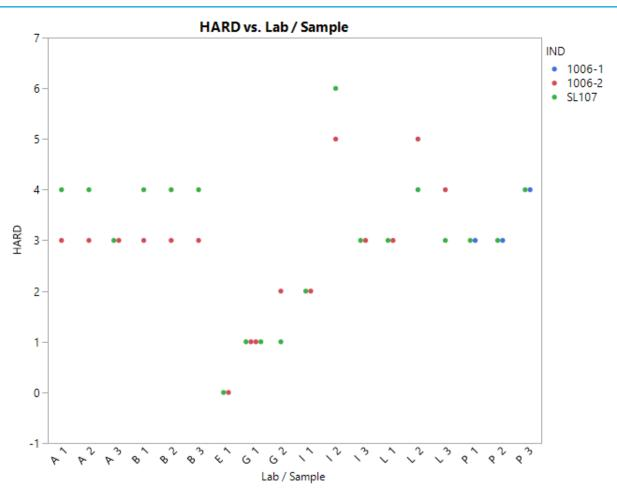




- The difference between 1006 and SL107 for Lab I, Sample 3 is higher than other bath pairs.
- For each bath pair, VOLC for SL107 is lower than 1006.

EOEC Nitrile - HARD

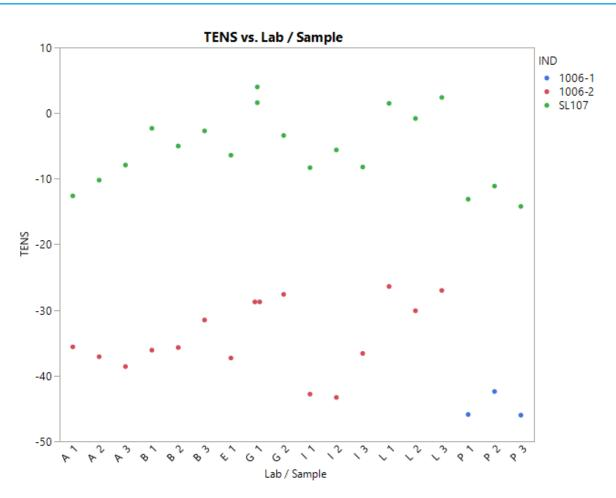




• For each pair, HARD results are within 1.

EOEC Nitrile - TENS

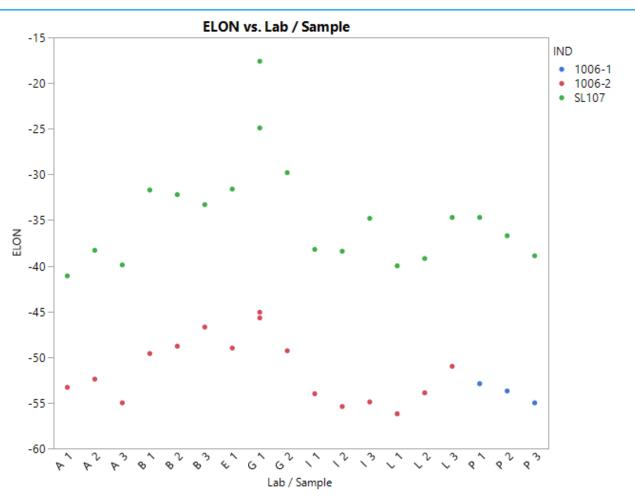




• TENS is higher (less negative) for SL107 than 1006 for each pair.

EOEC Nitrile - ELON





For each bath pair, ELON is higher (less negative) for SL107 than 1006.

EOEC Nitrile (EOECN) RO SL107 Target Mean



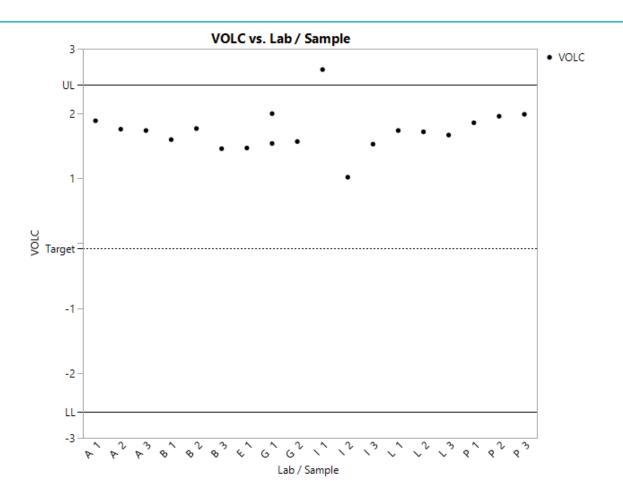
- Round Robin means of VOLC and HARD for 1006 and SL107 are similar but for TENS and ELON are several standard deviations different.
- The magnitude of the Offsets for VOLC and TENS are greater than their standard deviations.
- SL107 standard deviations are less than corresponding 1006 standard deviations.

EOEC Nitrile (EOECN)

Parameter	1006 Targets		Sample Size	Round Robin Means		1006 Offset	SL107	
	Mean	Std Dev		1006	SL107		Target (Mean)	Std Dev
VOLC	0.72	0.84	18	2.54	1.74	-1.82	-0.08	0.33
HARD	1.67	1.77	18	2.95	3.11	-1.28	1.83	1.41
TENS	-27.47	7.33	18	-36.08	-5.80	8.61	2.80	5.22
ELON	-50.86	6.72	18	-52.23	-35.07	1.37	-33.69	4.29

SL107 EOECN VOLC

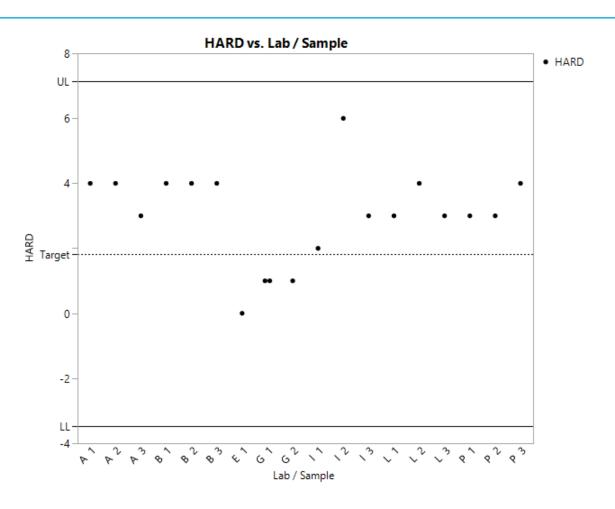




 All VOLC are above the target and Lab I, Sample1 exceeds the 3 s limits.

SL107 EOECN HARD

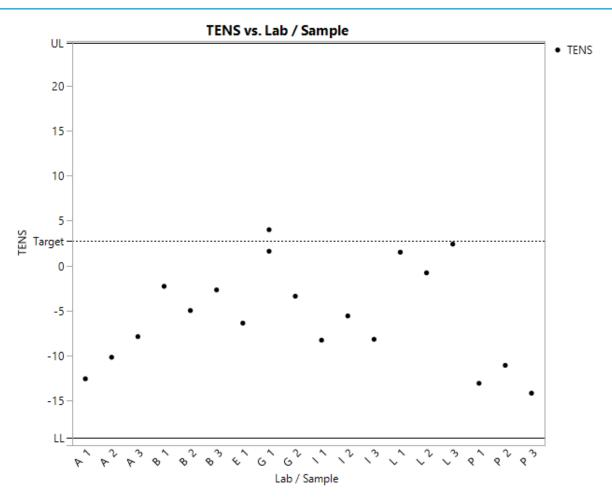




• All SL107 HARD are within the 3 s limits.

SL107 EOECN TENS

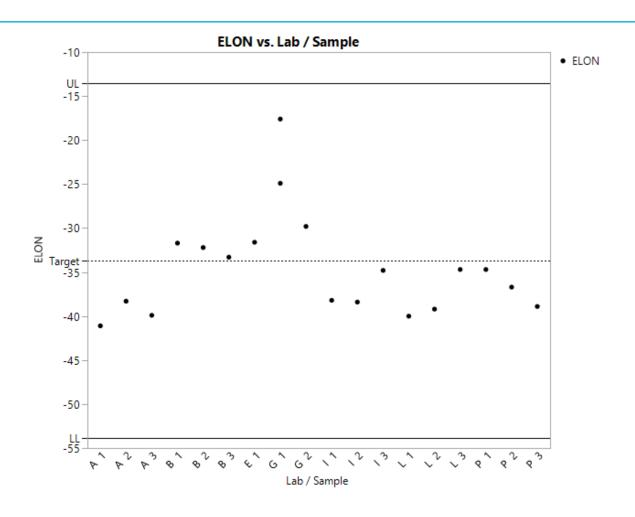




 All SL107 TENS are within the 3 s limits though all but 1 are below the target.

SL107 EOECN ELON





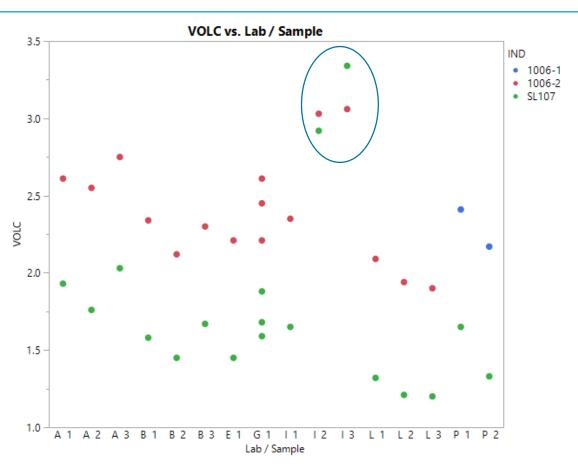
All SL107 ELON are well within the 3 s limits.



EOEC Polyacrylate (EOECP)

EOEC Polyacrylate - VOLC

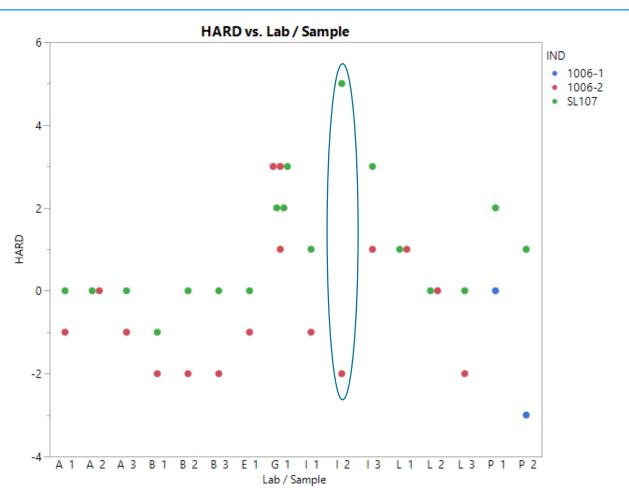




- The difference between 1006 and SL107 for Lab I, Samples 2 and 3 is less than other bath pairs.
- For each bath pair, other than Lab I, Sample 3, VOLC for SL107 is lower than 1006.

EOEC Polyacrylate - HARD

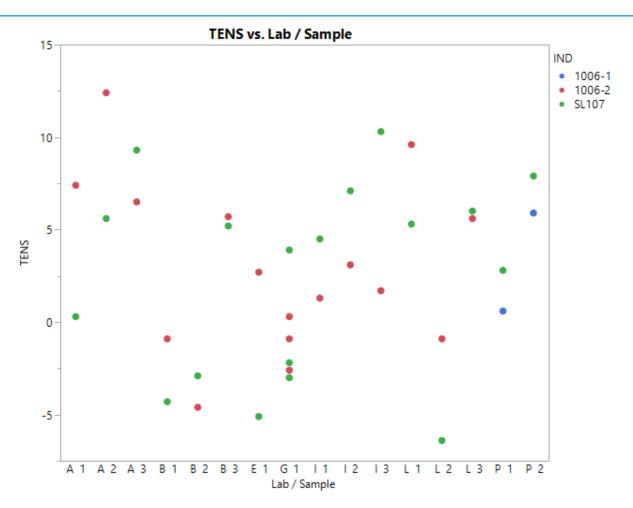




 The difference between SL107 and 1006 for Lab I, Sample 2, is higher than for other bath pairs.

EOEC Polyacrylate - TENS

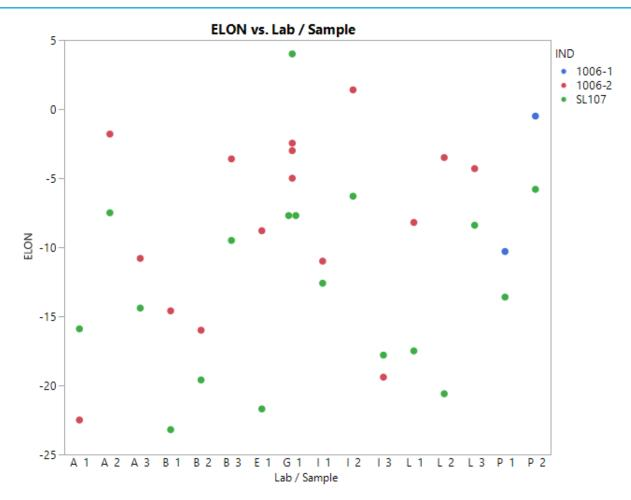




 Order of TENS for oils amongst pairs differ indicating similarity in Reference Oil means.

EOEC Polyacrylate - ELON





 Order of Elongations for oils amongst pairs differ indicating similarity in Reference Oil means.

EOEC Polyacrylate (EOECP) RO SL107 Target Mean



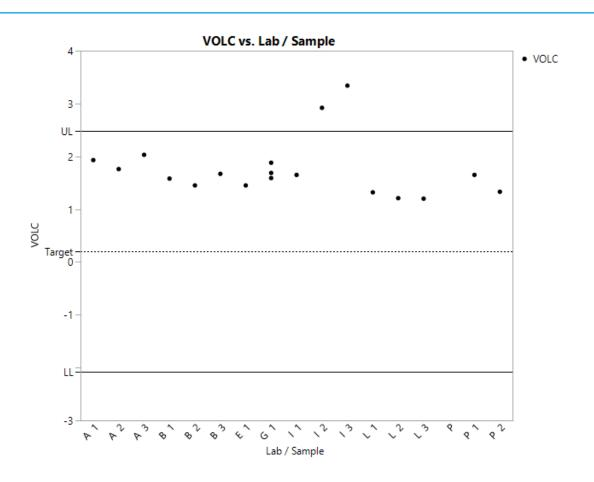
- Round Robin means for 1006 and SL107 are each within the corresponding standard deviation.
- The magnitudes of the Offsets for VOLC and ELON are greater than the corresponding standard deviation.
- SL107 standard deviations are less than corresponding 1006 standard deviations.

EOEC Polyacrylate (EOECP)

Parameter	1006 Targets		Sample Size	Round Robin Means		1006 Offset	SL107	
	Mean	Std Dev		1006	SL107		Target (Mean)	Std Dev
VOLC	0.84	0.76	16	2.40	1.76	-1.56	0.20	0.35
HARD	-1.51	1.80	16	-0.70	0.80	-0.81	-0.01	1.26
TENS	0.84	8.04	16	3.37	2.89	-2.53	0.36	4.45
ELON	-18.07	8.94	16	-8.86	-13.37	-9.21	-22.58	6.96

SL107 EOECP VOLC

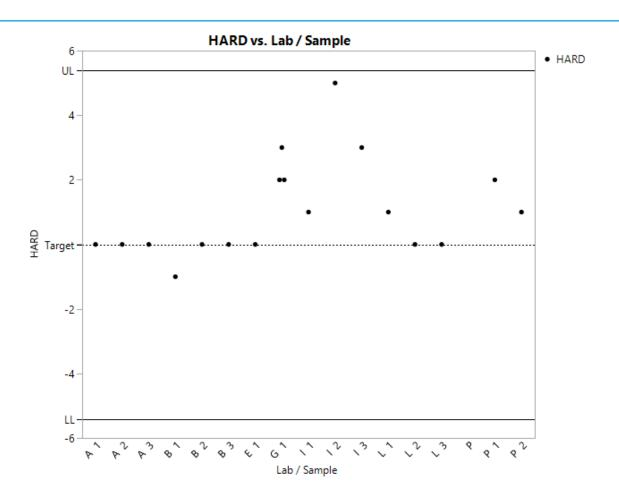




 All VOLC are above the target and Lab I, Samples 2 and 3 exceed the 3 s limits.

SL107 EOECP HARD

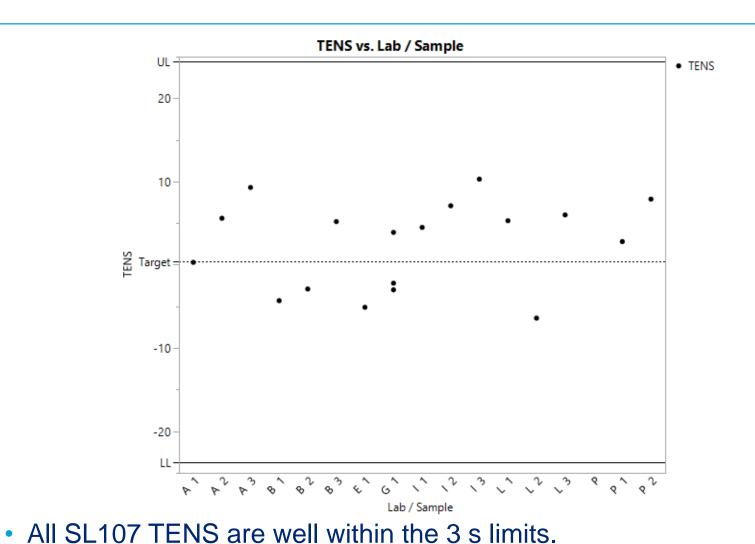




 All SL107 HARD are within the 3 s limits but only 1 of them are below the target.

SL107 EOECP TENS

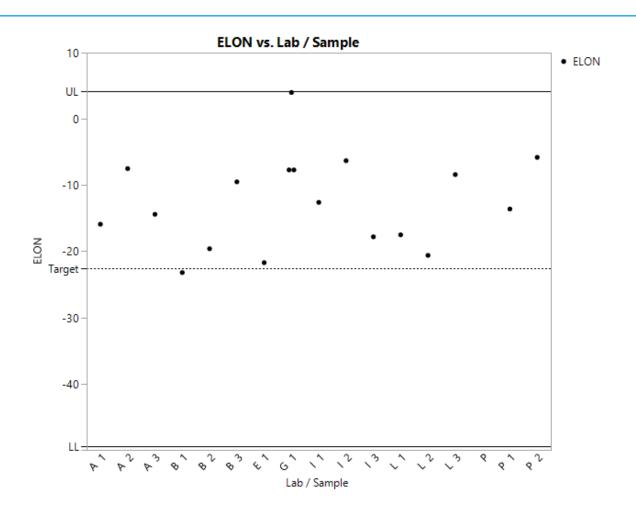




Performance you can rely on.

SL107 EOECP ELON





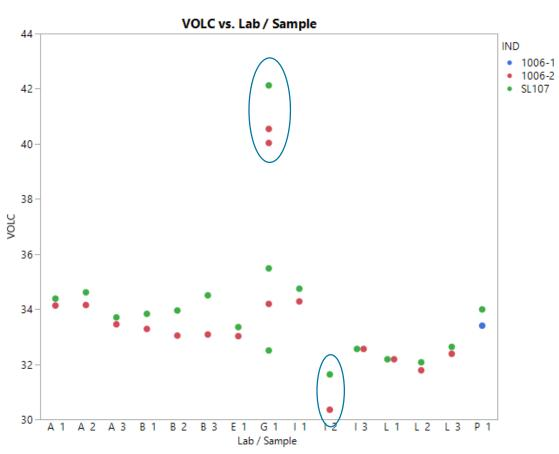
All SL107 ELON are within the 3 s limits though only 1 is below the target.



EOEC Silicone (EOECS)

EOEC Silicone - VOLC

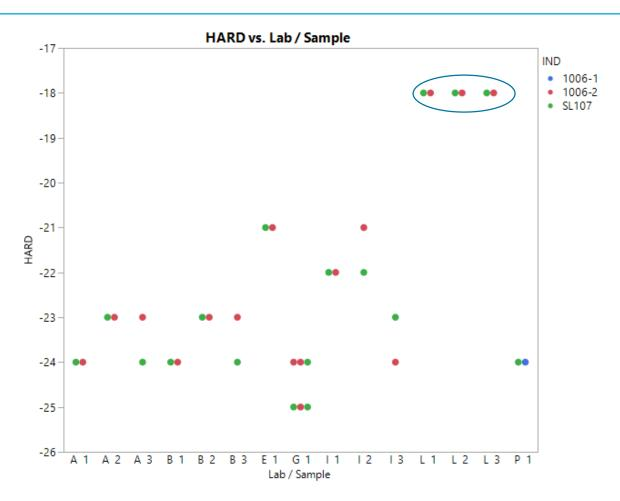




- 3 VOLCs of Lab G, Sample 1 and those of Lab I, Sample 2 are outside the range of the other results.
- The VOLC for SL107 is equal to or higher than that of 1006 for all bath pairs.

EOEC Silicone - HARD

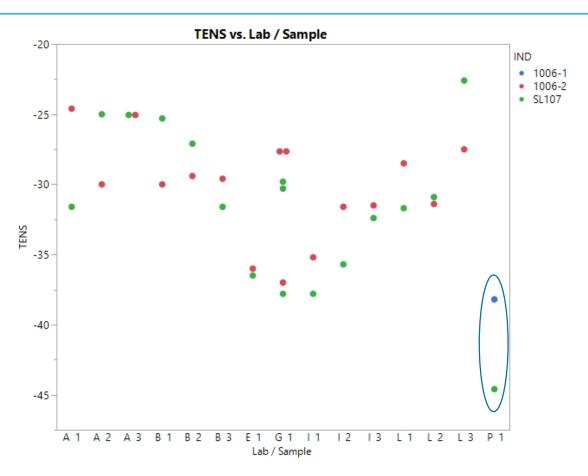




- The results of Lab L are outside the range of the other labs.
- The difference between the Hardness for each bath pair is within 1 unit.

EOEC Silicone - TENS

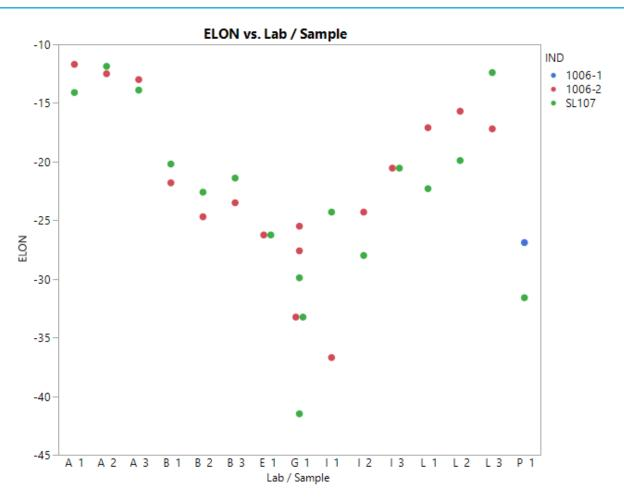




- Results for Lab P are outside the range of the other labs.
- The Reference Oil correlating to the higher (less negative) TENS is mixed amongst the pairs indicating similarity of means.

EOEC Silicone - ELON





 The Reference Oil correlating to the higher (less negative) ELON is mixed amongst the pairs indicating similarity of means.

EOEC Silicone (EOECS) RO SL107 Target Mean



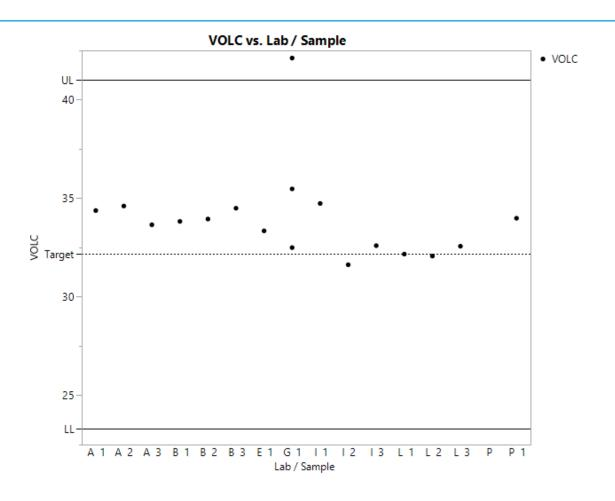
- Round Robin means for 1006 and SL107 are very similar.
- The magnitude of the Offset for each parameter is less than the corresponding standard deviation.
- SL107 standard deviations are greater than corresponding 1006 standard deviations except for VOLC.

EOEC Silicone (EOECS)

Parameter	1006 Targets		Sample Size	Round Robin Means		1006 Offset	SL107	
	Mean	Std Dev		1006	SL107		Target (Mean)	Std Dev
VOLC	32.03	2.95	15	33.40	33.54	-1.37	32.17	2.46
HARD	-21.50	2.04	15	-22.01	-22.19	0.51	-21.68	2.40
TENS	-32.86	3.70	15	-30.56	-31.46	-2.30	-33.75	6.07
ELON	-23.82	6.25	15	-21.01	-22.00	-2.81	-24.81	6.61

SL107 EOECS VOLC

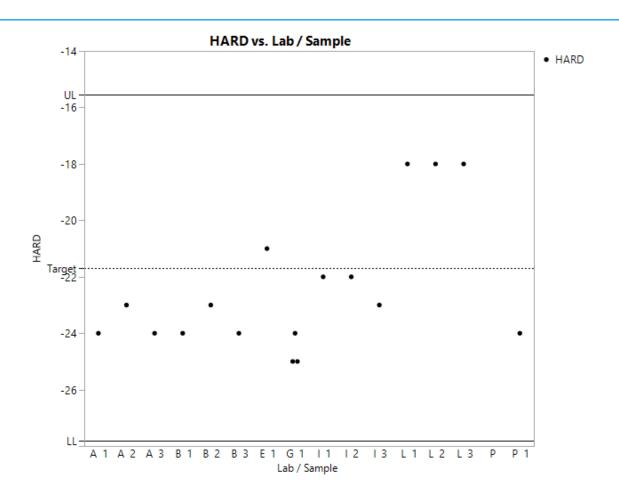




 Most of the VOLC are above the target and 1 of the Lab G results exceeds the 3 s limits.

SL107 EOECS HARD

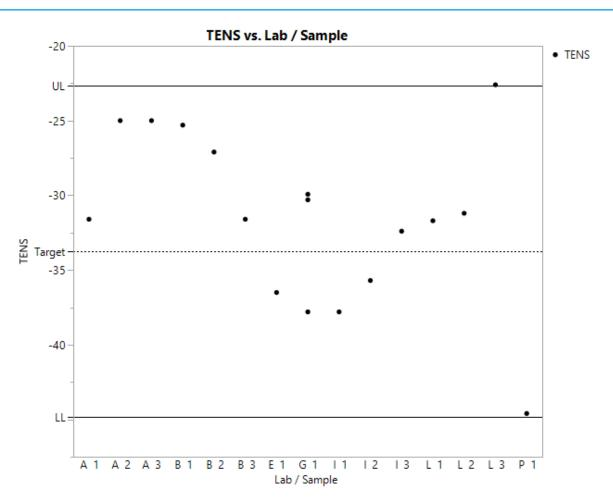




All SL107 HARD are within the 3 s limits.

SL107 EOECS TENS

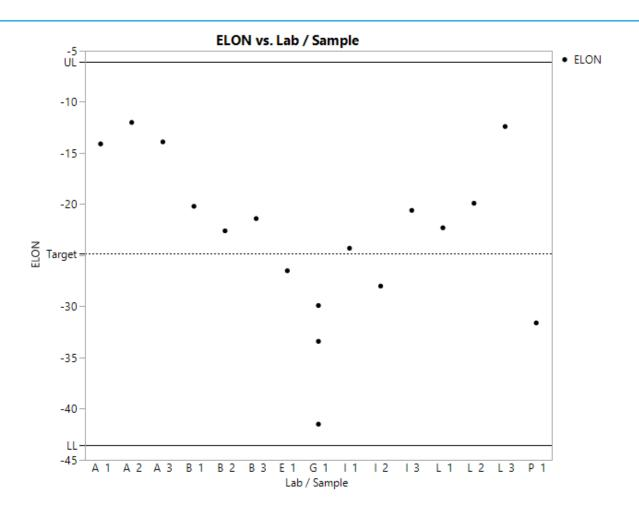




 1 (Lab L, Sample 3) SL107 TENS exceeds the upper 3 s limit and 1 (Lab P, Sample 1) is just above the lower 3 limit.

SL107 EOECS ELON





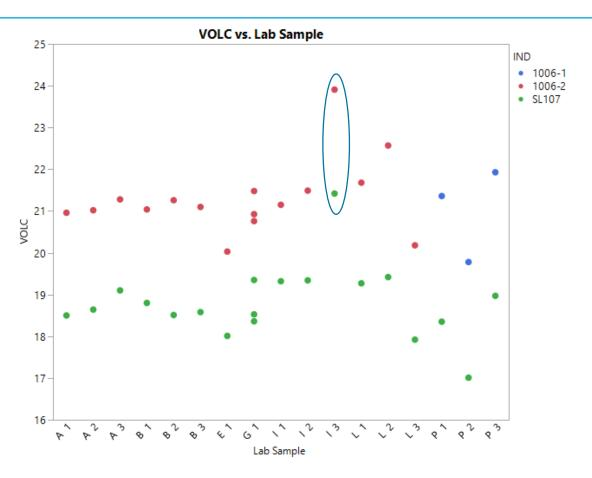
All SL107 ELON are within the 3 s limits.



EOEC VAMAC (EOECV)

EOEC VAMAC - VOLC

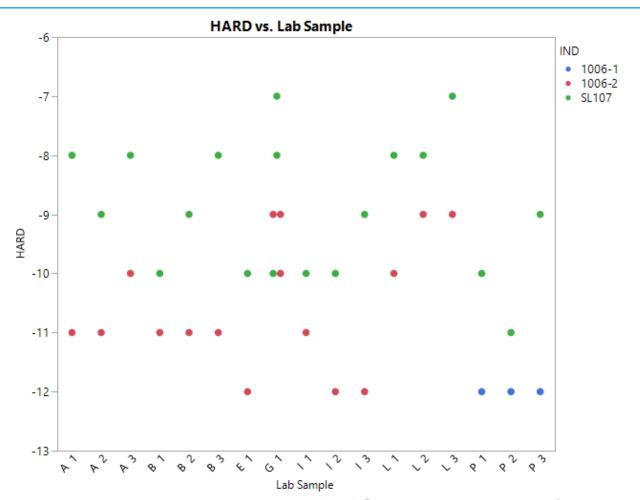




- Volume Changes for Lab I, Sample 3 are outside the ranges for the other samples.
- The VOLC for 1006 is higher than that of SL107 for all bath pairs.

EOEC VAMAC - HARD

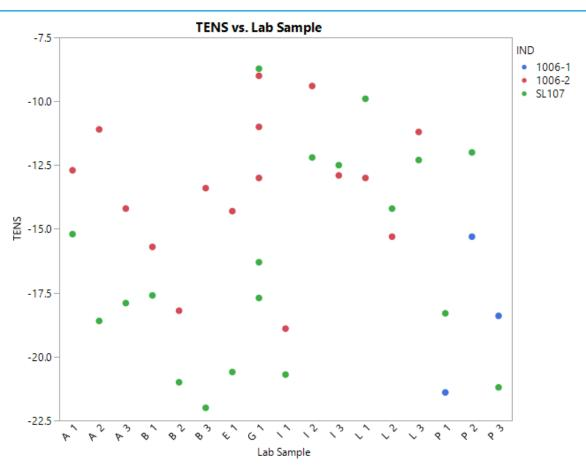




 For each bath pair, the Hardness for SL107 is higher (less negative) than 1006.

EOEC VAMAC - TENS

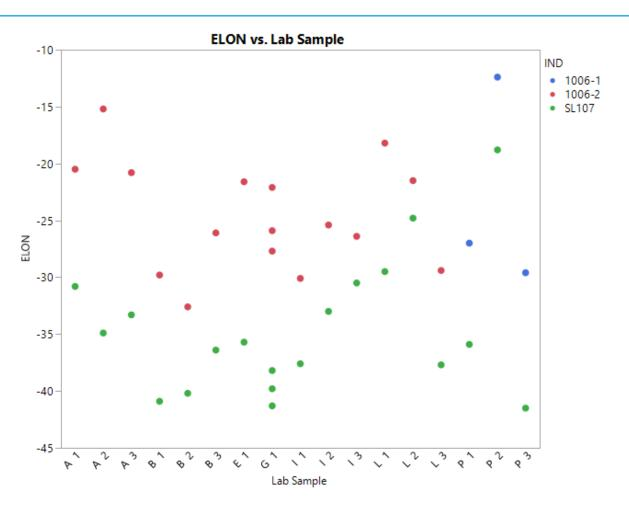




 The Reference Oil correlating to the higher (less negative) TENS is mixed amongst the pairs indicating similarity in Reference Oil means.

EOEC VAMAC - ELON





For each bath pair, the ELON of 1006 is higher than that of SL107.

EOEC VAMAC (EOECV) RO SL107 Target Mean



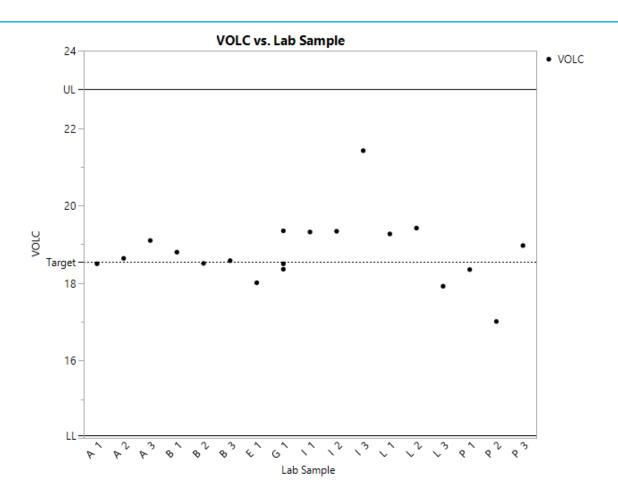
- Round Robin means for 1006 and SL107 differ by more than a standard deviation for each parameter other than TENS.
- The magnitude of the Offset for each parameter is less than a standard deviation except for HARD.
- SL107 standard deviations are less than corresponding 1006 standard deviations except for HARD.

EOEC VAMAC (EOECV)

Parameter	1006 Targets		Sample Size	Round Robin Means		1006 Offset	SL107	
	Mean	Std Dev		1006	SL107		Target (Mean)	Std Dev
VOLC	20.99	1.49	17	21.27	18.83	-0.28	18.54	0.91
HARD	-9.32	0.95	17	-10.85	-9.01	1.53	-7.48	1.09
TENS	-13.19	4.84	17	-14.43	-16.57	1.24	-15.33	3.88
ELON	-24.51	7.40	17	-23.99	-34.43	-0.52	-34.96	6.09

SL107 EOECV VOLC

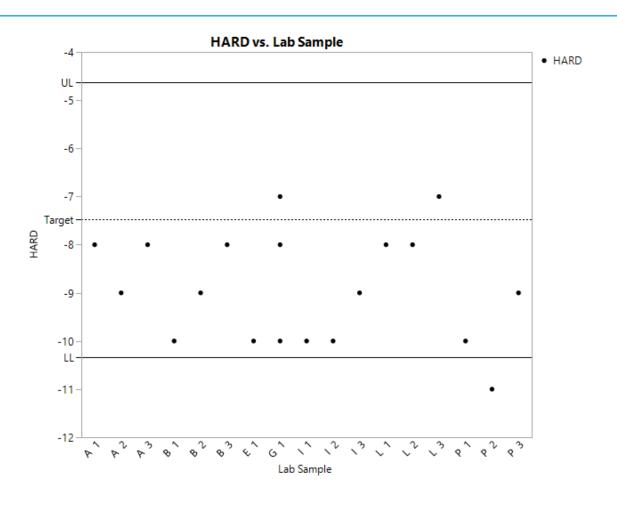




• All SL107 VOLC are well within the 3 s limits.

SL107 EOECV HARD

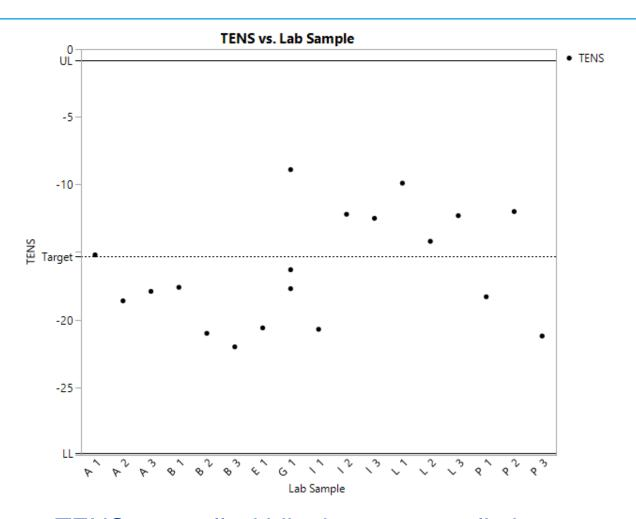




 Most of the SL107 HARD are below the target and Lab P, Sample 2 is outside the 3 s limits.

SL107 EOECV TENS

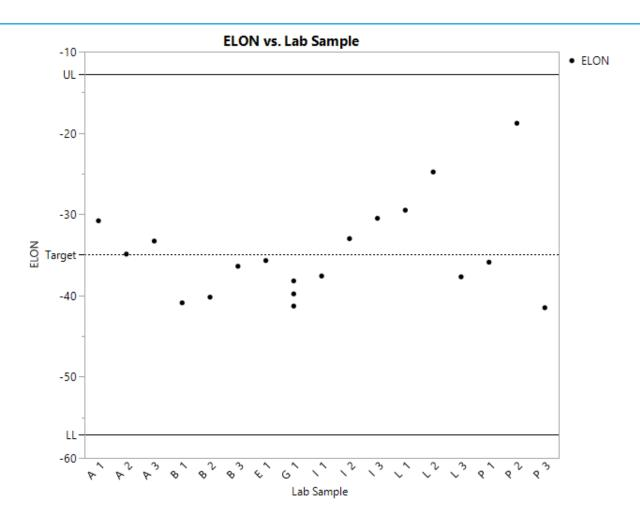




• All SL107 TENS are well within the upper 3 s limits.

SL107 EOECV ELON





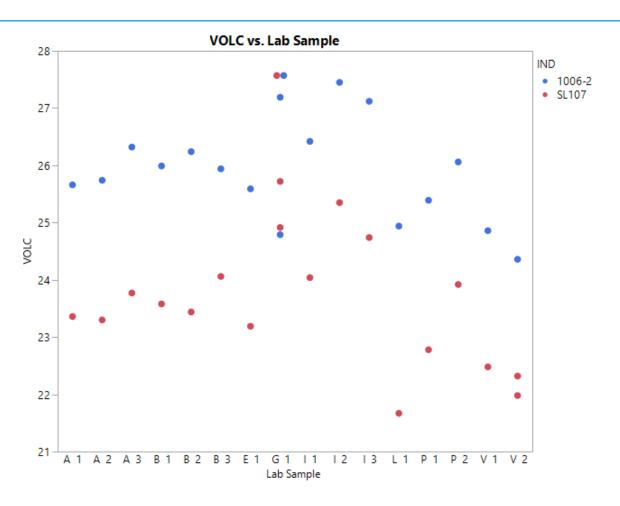
All SL107 ELON are within the 3 s limits.



LDEOC Ethylene Acrylate (LDEOCA)

LDEOC Ethylene Acrylate - VOLC

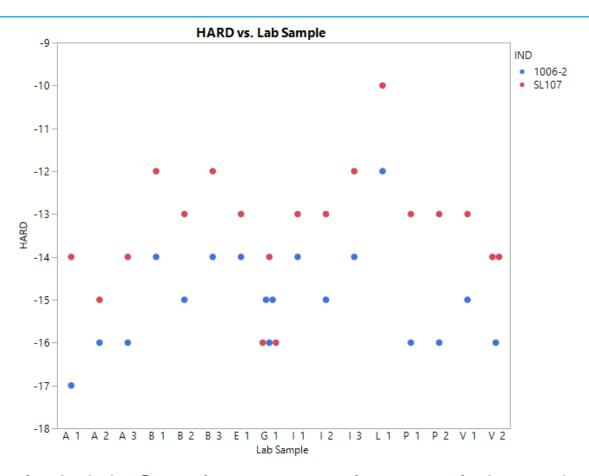




• The VOLC for 1006-2 is higher than that of SL107 for all bath pairs.

LDEOC Ethylene Acrylate - HARD

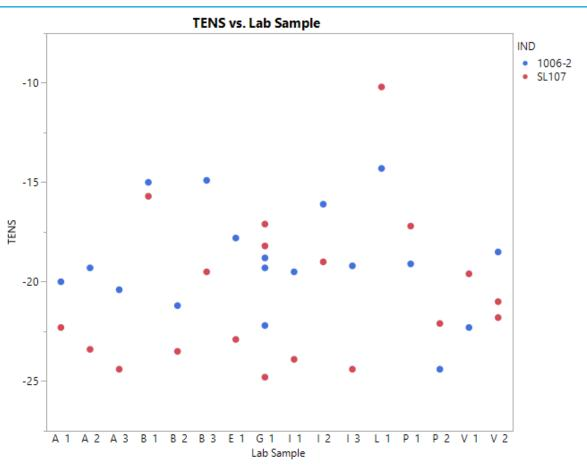




- The results for Lab L, Sample 1 are out of range relative to the other samples.
- For each bath pair, the HARD for SL107 is higher (less negative) than 1006-2.

LDEOC Ethylene Acrylate - TENS





 The Reference Oil correlating to the higher (less negative) TENS is mixed amongst the pairs indicating similarity in Reference Oil means.

LDEOC Ethylene Acrylate (LDEOCA) RO SL107 Target Mean



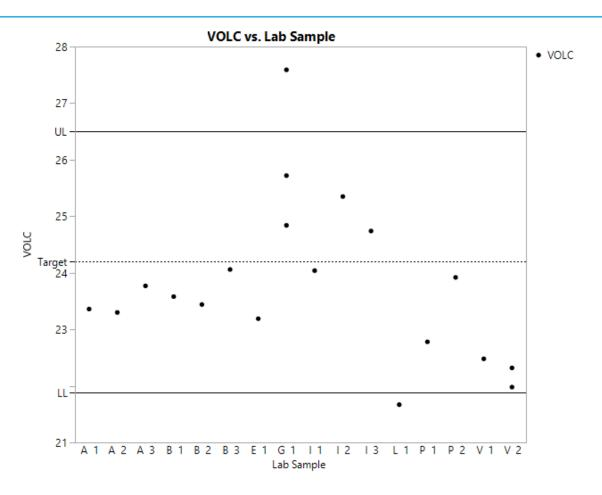
- Round Robin means for 1006 and SL107 differ by more than a standard deviation for VOLC and HARD.
- The magnitude of the Offset for each parameter is less than a standard deviation.
- SL107 standard deviations are greater than corresponding 1006 standard deviations.

LDEOC Ethylene Acrylate (LDEOCA)

Parameter	1006 Targets		Sample Size	Round Robin Means		1006 Offset	SL107	
	Mean	Std Dev		1006	SL107		Target (Mean)	Std Dev
VOLC	26.29	0.77	16	25.81	23.72	0.48	24.20	1.10
HARD	-14.40	0.91	16	-14.85	-13.18	0.45	-12.73	1.36
TENS	-15.3	3.87	16	-18.98	-20.52	3.68	-16.84	3.93

SL107 LDEOCA VOLC

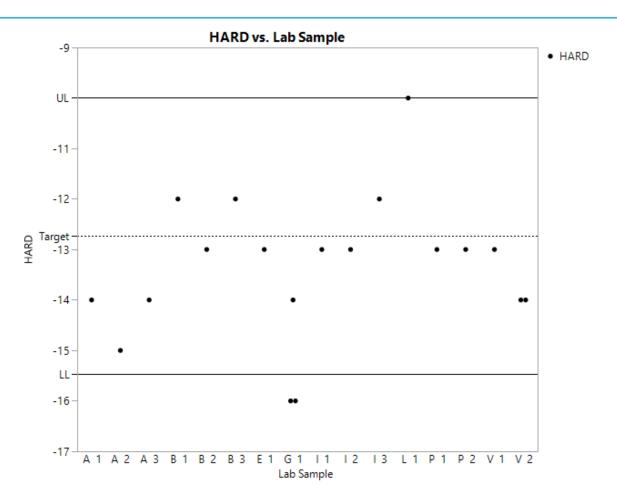




• 2 SL107 VOLC results (1 of Lab G, Sample 1 and Lab L, Sample 1) exceed the 3 s limits.

SL107 LDEOCA HARD

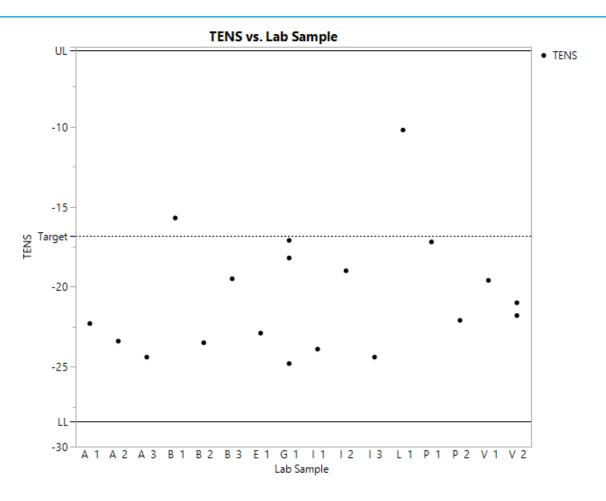




• 2 SL107 HARD results (2 Lab G, Sample 1) are outside the 3 s limits.

SL107 LDEOCA TENS





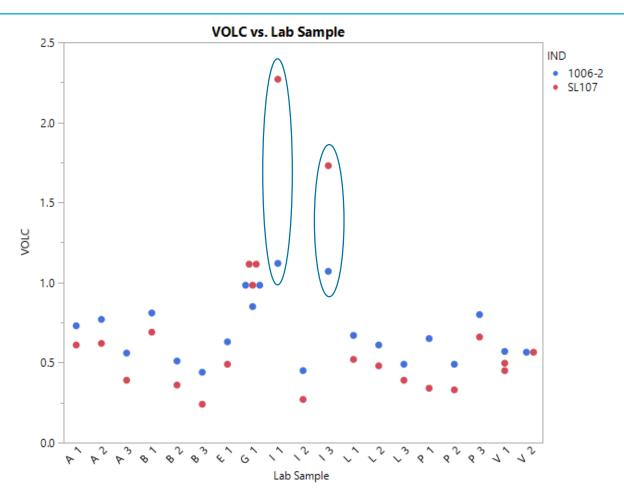
 All SL107 TENS results are within the 3 s limits though all but 2 are below target.



LDEOC Fluoroelastomer (LDEOCF)

LDEOC Fluoroelastomer - VOLC

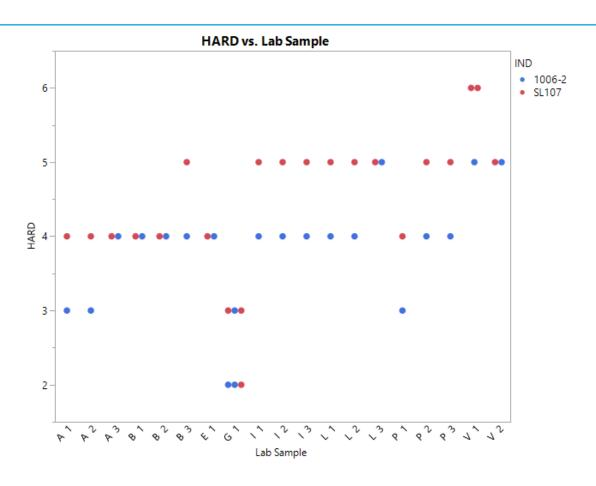




 Lab I, Samples 1 and 3 are outside the range of the other samples for both oils.

LDEOC Fluoroelastomer - HARD

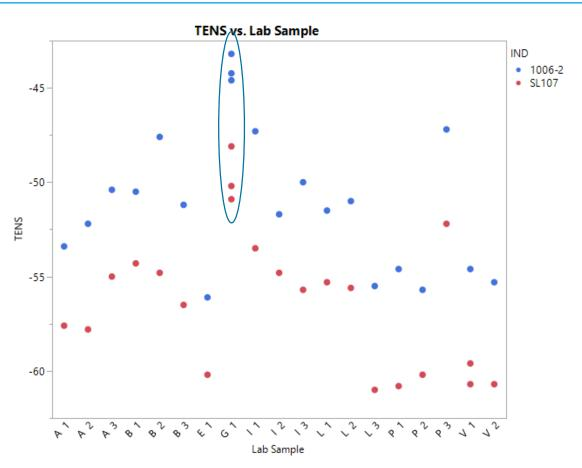




 For each bath pair, the HARD for SL107 is equal to or a unit higher than 1006-2.

LDEOC Fluoroelastomer - TENS





- Lab G TENS results are outside the range of other samples for both oils.
- For each bath pair, TENS is higher (less negative) for 1006-2 than SL107.

LDEOC Fluoroelastomer (LDEOCF) RO SL107 Target Mean



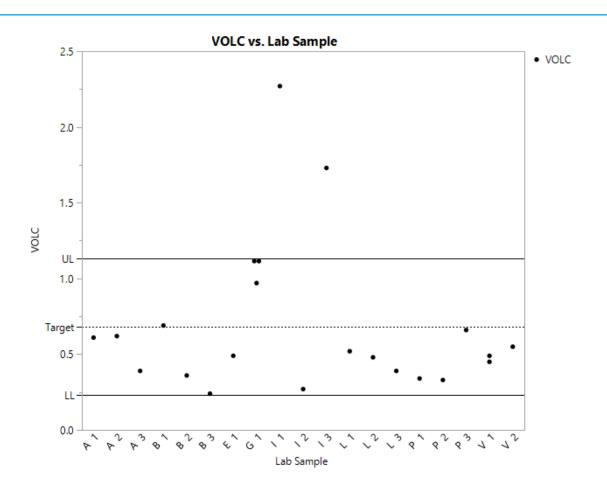
- Round Robin means for 1006 and SL107 differ by more than a standard deviation for TENS.
- The magnitude of the Offset for each parameter is less than a standard deviation.
- SL107 standard deviations are less than corresponding 1006 standard deviations except for VOLC.

LDEOC Fluoroelastomer (LDEOCF)

(=====)								
Parameter	1006 Targets		Sample Size	Round Robin Means		1006 Offset	SL107	
	Mean	Std Dev		1006	SL107		Target (Mean)	Std Dev
VOLC	0.69	0.15	19	0.67	0.66	0.02	0.68	0.52
HARD	3.47	1.01	19	3.93	4.55	-0.46	4.10	0.69
TENS	-52.28	4.34	19	-51.54	-56.66	-0.74	-57.40	3.14

SL107 LDEOCF VOLC

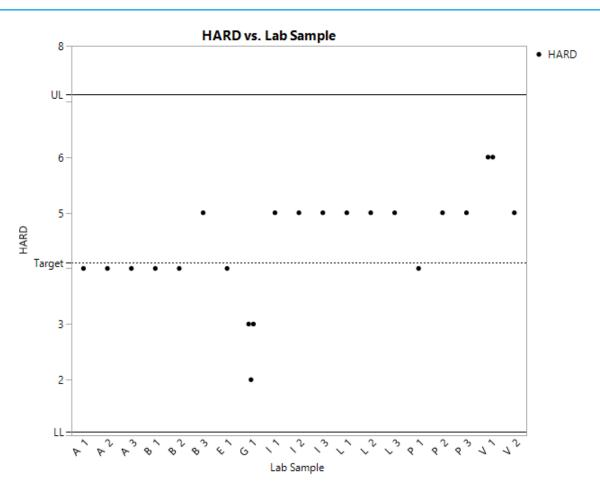




• 2 SL107 VOLC results (Lab L, Samples 1 and 3) exceed the 3 s limits and 4 others are just within the limits.

SL107 LDEOCF HARD

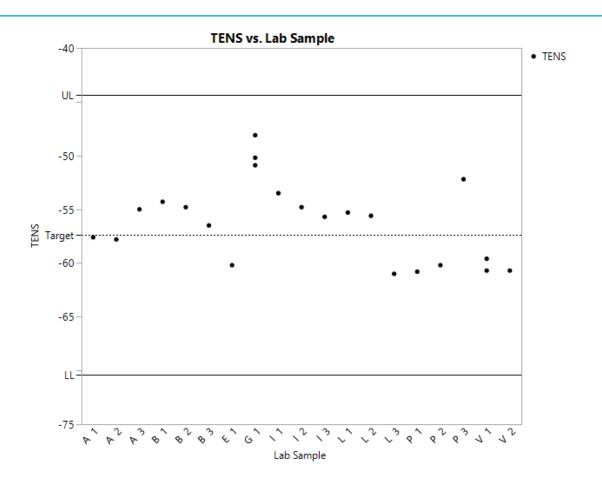




All HARD results are within the 3 s limits.

SL107 LDEOCF TENS





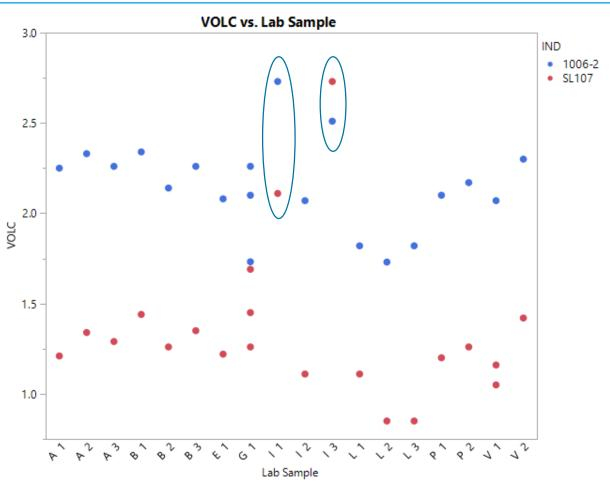
• All SL107 TENS results are within the 3 s limits.



LDEOC Nitrile (LDEOCN)

LDEOC Nitrile - VOLC

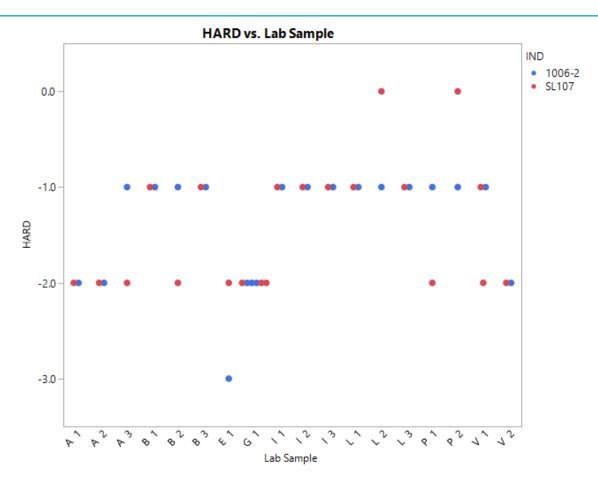




 Lab I, Samples 1 and 3 are outside the range of the other samples for both oils.

LDEOC Nitrile - HARD

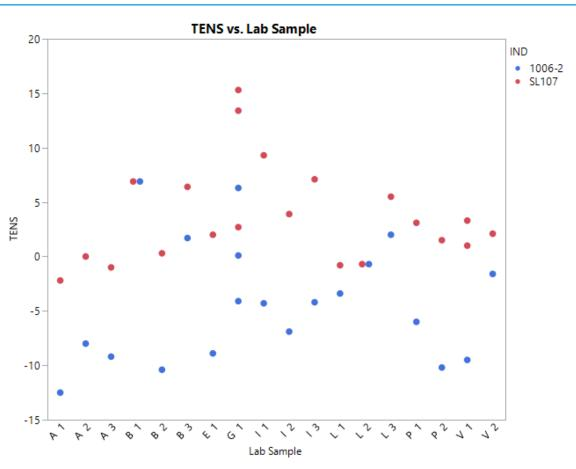




For each bath pair, HARD for the 2 oils is no more than a unit different.

LDEOC Nitrile - TENS





 For each bath pair, TENS is equal to or higher (less negative) for SL107 relative to 1006-2.

LDEOC Nitrile (LDEOCN) RO SL107 Target Mean



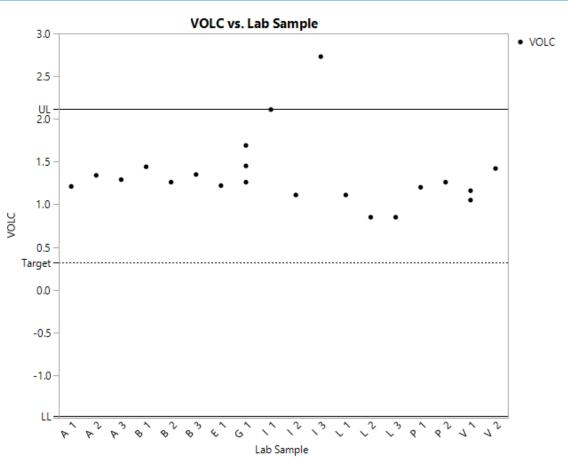
- Round Robin means for 1006 and SL107 differ by more than a standard deviation for VOLC and TENS.
- The magnitude of the Offset for each parameter is greater than a standard deviation for VOLC.
- SL107 standard deviations are less than corresponding 1006 standard deviations except for VOLC.

LDEOC Nitrile (LDEOCN)

_										
	Parameter	1006 Targets		Sample Size	Round Robin Means		1006 Offset	SL107		
l		Mean	Std Dev		1006	SL107		Target (Mean)	Std Dev	
	VOLC	1.11	0.60	18	2.15	1.36	-1.04	0.32	0.44	
	HARD	-1.15	0.87	18	-1.34	-1.37	0.19	-1.18	0.70	
I	TENS	-2.08	4.87	18	-4.78	3.27	2.70	5.97	4.15	

SL107 LDEOCN VOLC

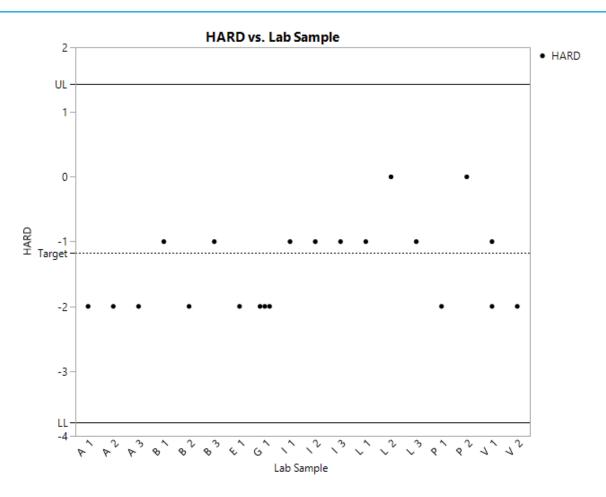




- 1 SL107 VOLC result (Lab I, Sample 3) exceeds the 3 s limits and 1 other (Lab I, Sample 1) is just within the limits.
- All SI107 VOLC results are above the target.

SL107 LDEOCN HARD

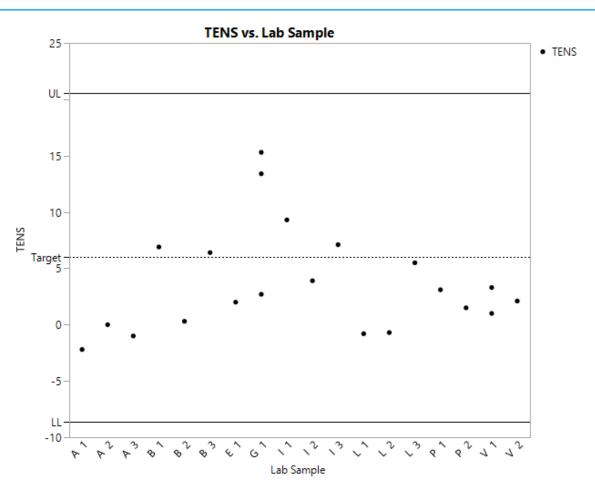




• All SL107 HARD results are well within the 3 s limits.

SL107 LDEOCN TENS





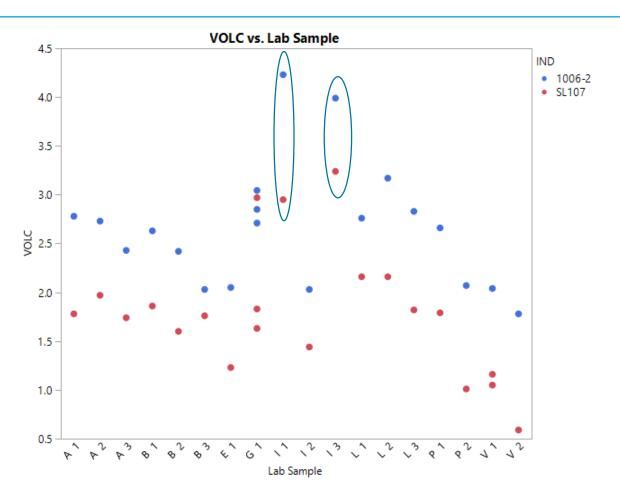
• All SL107 TENS results are within the 3 s limits.



LDEOC Polyacrylate (LDEOCP)

LDEOC Polyacrylate - VOLC

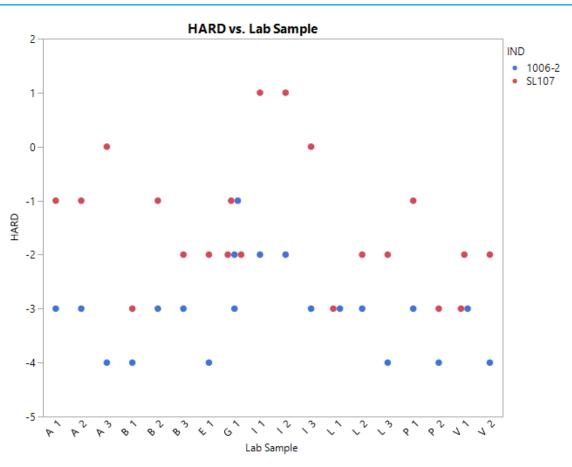




 Lab I, Samples 1 and 3 are outside the range of the other samples for both oils.

LDEOC Polyacrylate - HARD

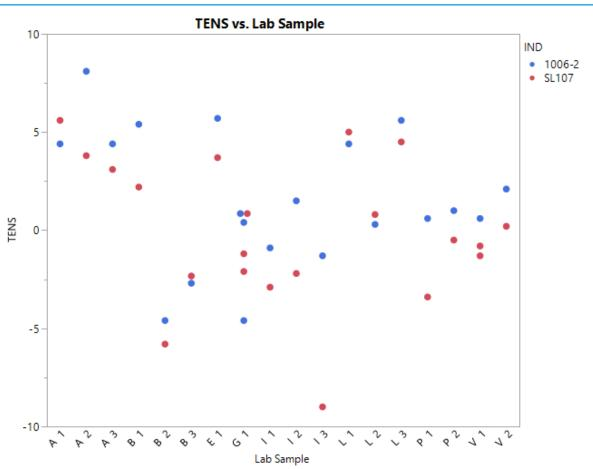




For each bath pair, HARD for SL107 is equivalent or higher than 1006 2.

LDEOC Polyacrylate - TENS





 The Reference Oil correlating to the higher (less negative) TENS is mixed amongst the pairs indicating similarity in Reference Oil means.

LDEOC Polyacrylate (LDEOCP) RO SL107 Target Mean



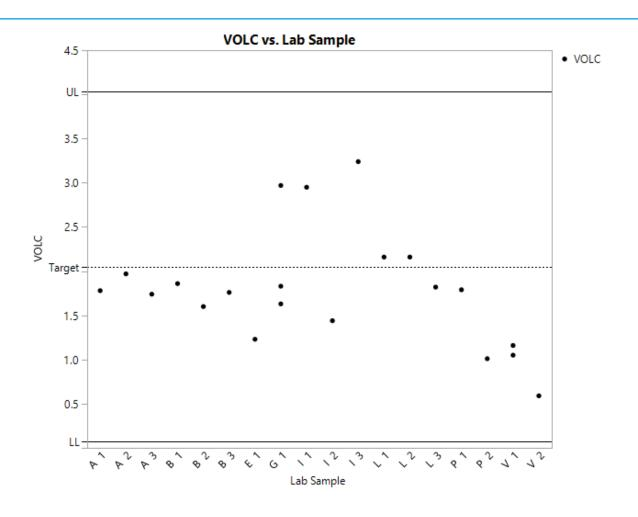
- Round Robin means for 1006 and SL107 differ by more than a standard deviation for VOLC and HARD.
- The Offset for each parameter is less than a standard deviation.
- SL107 standard deviations are less than corresponding 1006 standard deviations except for VOLC.

LDEOC Polyacrylate (LDEOCP)

== == = = = = = = = = = = = = = = = = =										
Parameter	1006	Targets	Sample Size	Round Robin Means		1006 Offset	SL107			
	Mean	Std Dev		1006	SL107		Target (Mean)	Std Dev		
VOLC	2.88	0.66	18	2.63	1.80	0.25	2.05	0.63		
HARD	-1.82	1.54	18	-3.10	-1.49	1.28	-0.21	1.29		
TENS	4.19	8.44	18	1.76	0.15	2.43	2.58	3.96		

SL107 LDEOCP VOLC

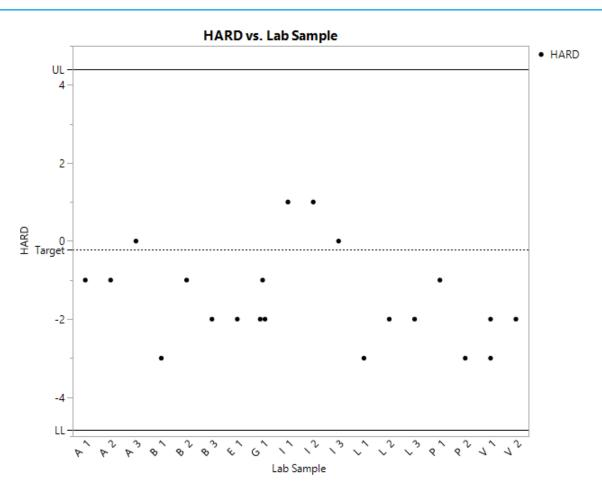




• All SI107 VOLC results are within the 3 s limits.

SL107 LDEOCP HARD

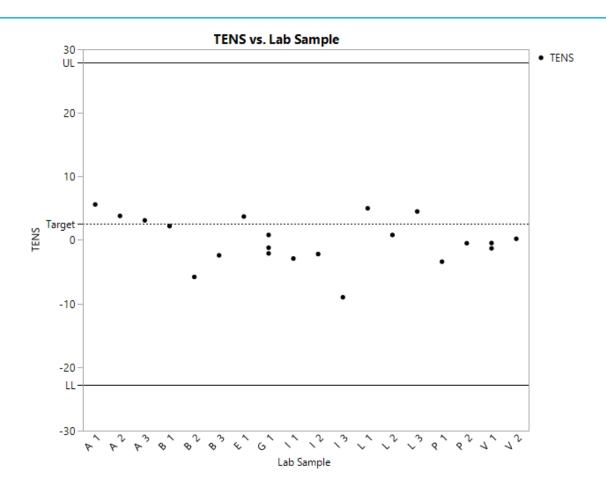




• All SL107 HARD results are within the 3 s limits.

SL107 LDEOCP TENS





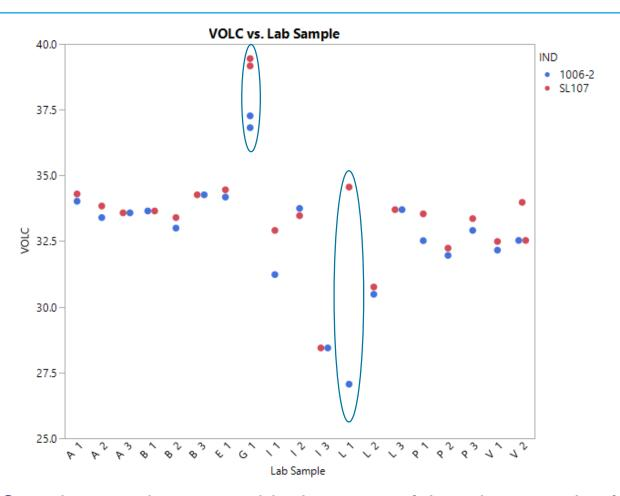
• All SL107 TENS results are well within the 3 s limits.



LDEOC Silicone (LDEOCS)

LDEOC Silicone - VOLC

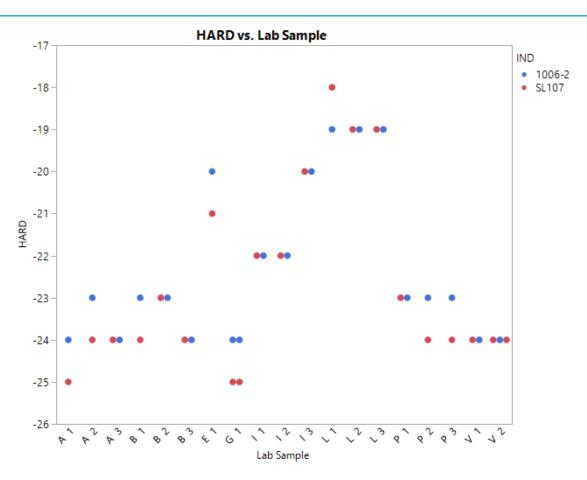




- Lab G, Sample 1 results are outside the range of the other samples for both oils.
- Lab I, Sample 1 has the highest difference of VOLC within a bath pair.

LDEOC Silicone - HARD

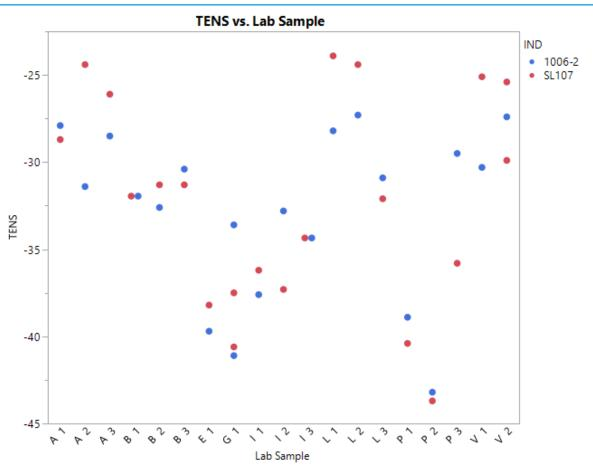




For each bath pair, HARD is within a unit for SL107 and 1006-2.

LDEOC Silicone - TENS





 The Reference Oil correlating to the higher (less negative) TENS is mixed amongst the pairs indicating similarity in Reference Oil means.

LDEOC Silicone (LDEOCS) RO SL107 Target Mean



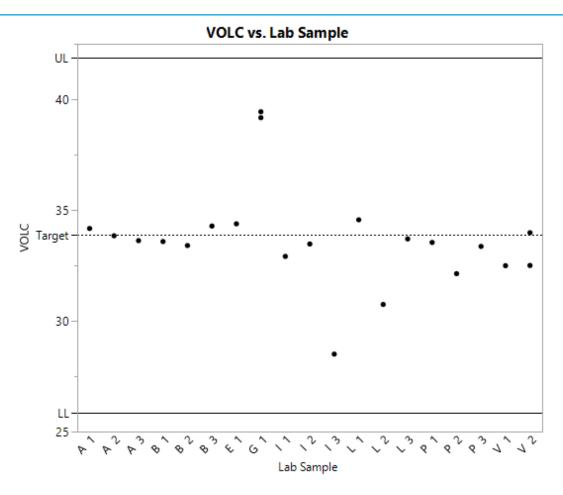
- Round Robin means for 1006 and SL107 are very similar.
- The Offset for each parameter are less than a standard deviation except for TENS.
- SL107 standard deviations are greater than corresponding 1006 standard deviations except for VOLC.

LDEOC Silicone (LDEOCS)

Parameter	1006 Targets		Sample Size	Round Robin Means		1006 Offset	SL107	
	Mean	Std Dev		1006	SL107		Target (Mean)	Std Dev
VOLC	32.99	2.67	19	32.58	33.46	0.41	33.88	1.99
HARD	-21.56	2.04	19	-22.25	-22.59	0.69	-21.90	2.17
TENS	-38.06	3.79	19	-32.60	-32.26	-5.46	-37.73	6.06

SL107 LDEOCS VOLC

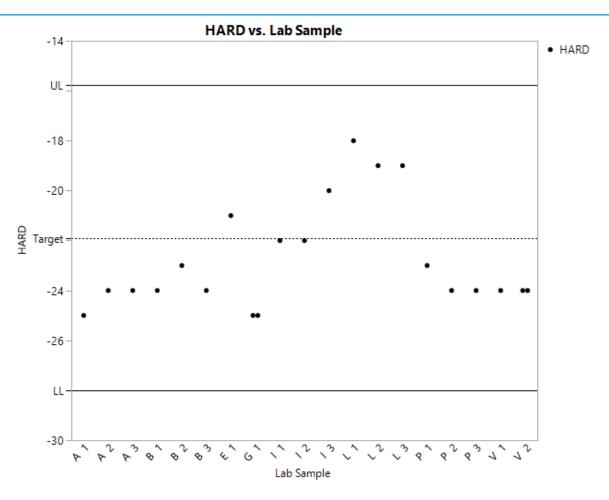




• All SL107 VOLC results are within 3 s limits.

SL107 LDEOCS HARD

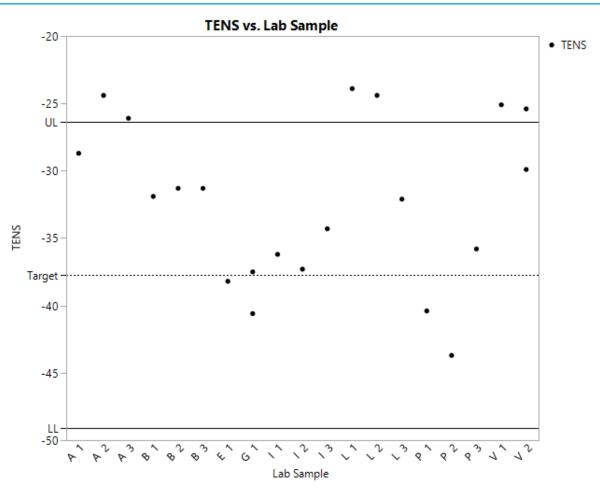




• All SL107 HARD results are within 3 s limits.

SL107 LDEOCS TENS





• 6 of the SL107 TENS results exceed the 3 s limits.

Permissions



Permission is given for storage of one copy in electronic means for reference purposes. Further reproduction of any material is prohibited without prior written consent of Infineum International Limited.

The information contained in this document is based upon data believed to be reliable at the time of going to press and relates only to the matters specifically mentioned in this document. Although Infineum has used reasonable skill and care in the preparation of this information, in the absence of any overriding obligations arising under a specific contract, no representation, warranty (express or implied), or guarantee is made as to the suitability, accuracy, reliability or completeness of the information; nothing in this document shall reduce the user's responsibility to satisfy itself as to the suitability, accuracy, reliability, and completeness of such information for its particular use; there is no warranty against intellectual property infringement; and Infineum shall not be liable for any loss, damage or injury that may occur from the use of this information other than death or personal injury caused by its negligence. No statement shall be construed as an endorsement of any product or process. For greater certainty, before use of information contained in this document, particularly if the product is used for a purpose or under conditions which are abnormal or not reasonably foreseeable, this information must be reviewed with the supplier of such information.

Links to third party websites from this document are provided solely for your convenience. Infineum does not control and is not responsible for the content of those third party websites. If you decide to access any of those websites, you do so entirely at your own risk. Please also refer to our Privacy Policy.

'INFINEUM', the interlocking Ripple Device, the corporate mark comprising INFINEUM and the interlocking Ripple Device and 润英联 are trademarks of Infineum International Limited.

© 2019 Infineum International Limited. All rights reserved.