

Test Monitoring Center

Carnegie Mellon University 6555 Penn Avenue, Pittsburgh, PA 15206, USA http://astmtmc.cmu.edu 412-365-1000

MEMORANDUM: 08-077

DATE: December 11, 2008

TO: EOWT Surveillance Panel

FROM: Michael T. Kasimirsky Milal J. Kasimisky

SUBJECT: Reference Oil 77-1 Target Update

At the December 8, 2008 EOWT Surveillance Panel meeting, the panel approved a motion to update and freeze the test targets for reference oil 77-1, based upon the data presented at that meeting. The new targets, which take effect on December 15, 2008, are shown in the following table:

| Reference Oil 77-1 | | | | | | |
|--------------------|----|--------|---------|------|--------------|--------|
| WT% | N | Mean | Std Dev | K | Target Range | |
| 0.6 | 60 | -19.70 | 3.68 | 1.96 | -26.91 | -12.49 |
| 1.0 | 63 | -13.46 | 4.22 | 1.96 | -21.73 | -5.20 |
| 2.0 | 62 | -14.67 | 4.06 | 1.96 | -22.63 | -6.72 |
| 3.0 | 59 | -14.74 | 4.34 | 1.96 | -23.24 | -6.24 |

Note that the upper and lower limits shown in the "Target Range" block are the official test targets for the EOWT test; the target mean and standard deviation are shown for information purposes only.

Plots of the new test targets, the initial test targets used for this reference oil, and the individual data points used to calculate the targets are shown on the following pages.

MTK/mtk/mem08-077.mtk.doc

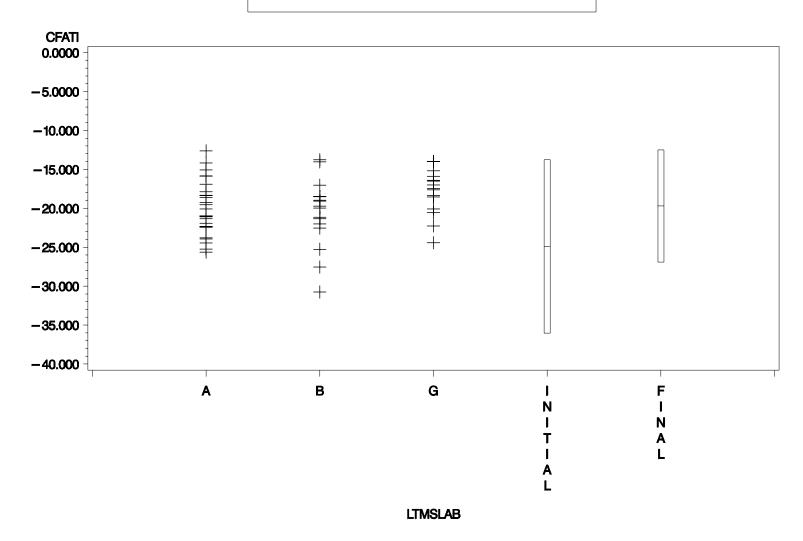
Attachments

c: ftp://ftp.astmtmc.cmu.edu/docs/bench/eowt/memos/mem08-077.mtk.pdf

Distribution: email

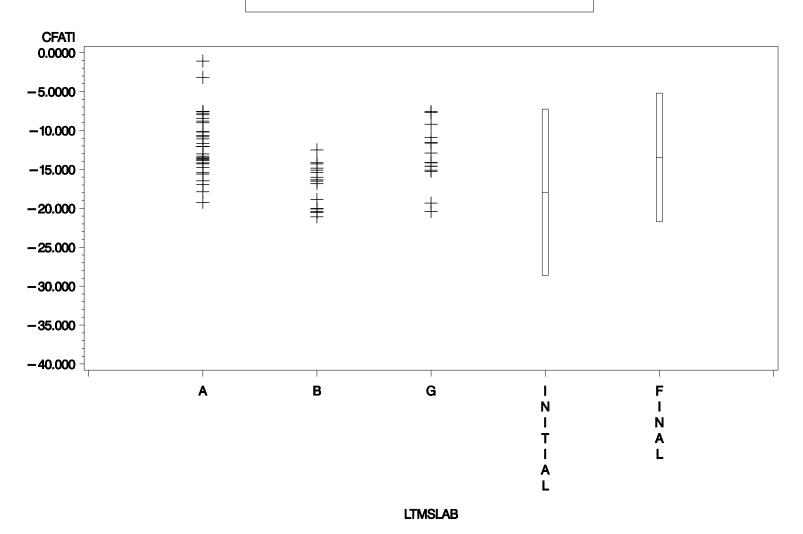
Test Target Data Set and Acceptance Bands

Change in Flowrate Average, 0.6% Water Concentration



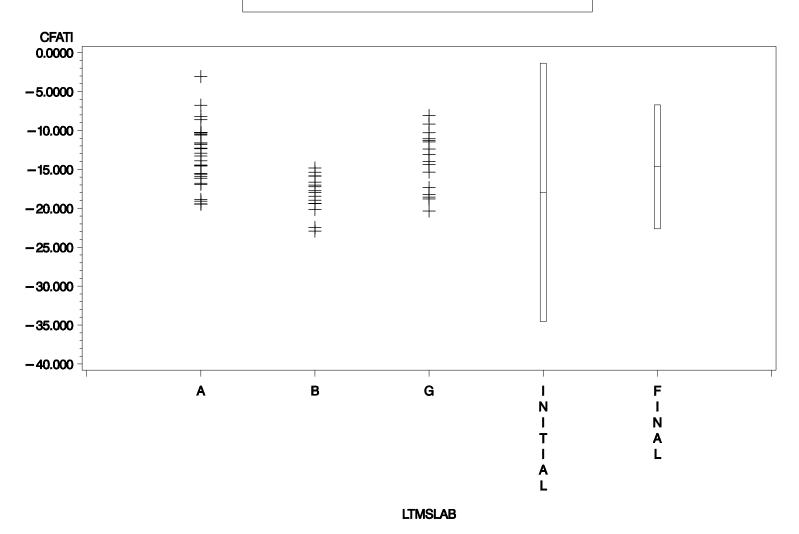
Test Target Data Set and Acceptance Bands

Change in Flowrate Average, 1.0% Water Concentration



Test Target Data Set and Acceptance Bands

Change in Flowrate Average, 2.0% Water Concentration



Test Target Data Set and Acceptance Bands

Change in Flowrate Average, 3.0% Water Concentration

